

COVID-19OUTBREAKCONTROLANDPREVENTIONSTATECELLHEALTH&FAMI LYWELFAREDEPARTMENT GovtofKerala

www.dhs.kerala.gov.in

controlroomdhskerala@gmail.com

KeralaHEALTH-COVID-19DAILY VACCINATION BULLETIN Date:16/10/2021

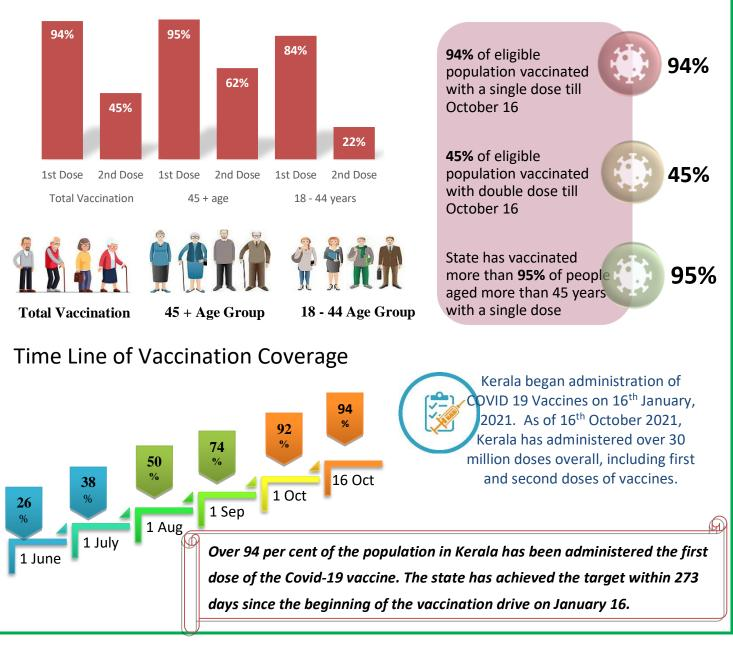
OUR HEALTH OUR RESPONSIBILTY VACCINE ADVISORY

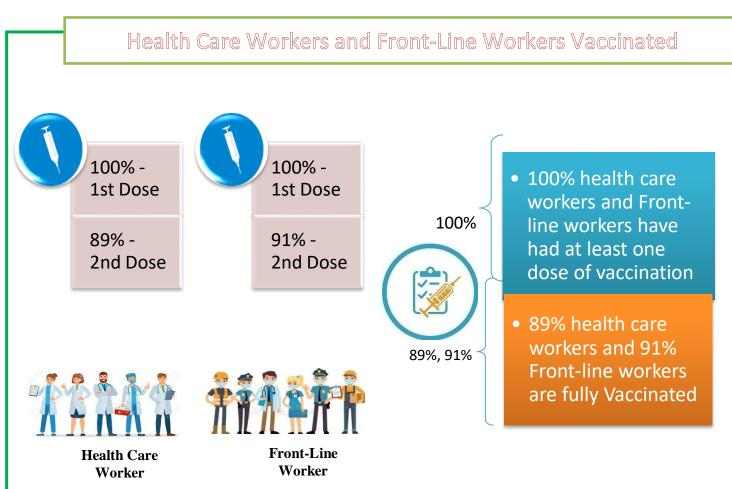
- People who are vaccinated with Covid Vaccine are reported to have reduced Covid related ICU admissions, serious disease and death.
- Early vaccination is useful to safeguard our life from this deadly disease.
- · Vaccination sessions are planned as pertheavailability of vaccine. All are requested to cooperate.
- After receiving the first dose, second dose of Covishield vaccine is to be taken between 12–16weeks and second dose of Covaxin between 4-6weeks.
- Covid vaccination is currently available to all above the age of 18
- Vaccination is available free of cost in all Government covid vaccination centers, and at a nominal rate (as per the Gol order F.No.2079203/2021/Immunization) in selected private Hospitals.
- ENSURE ALL YOUR ELIGIBLE FAMILY MEMBERS ARE PROTECTED BY RECEIVING ANY OF THE AVAILABLE COVID VACCINE.
- * "BOTH COVAXIN AND COVISHIELD ARE EQUALLY EFFECTIVE AND SAFE"
- * "BE FULLY PROTECTED GET THE SECOND DOSE AT YOUR SCHEDULED TIME"

ANALYSIS

COVID-19 mass vaccinations are showing signs of preventing illness and steep decline in cases and hospital admissions in countries which done vaccination. Kerala started its vaccination for health care workers from January 16, 2021. The COVID-19 Vaccines Operational Guidelines issued by the Ministry of Health and Family Welfare, Govt. of India, 28th December 2020 and all subsequent Guidelines issued by Ministry of Health and Family Welfare, Govt of India are followed at the sites and all vaccination lanes

Summary of COVID Vaccine Administered as on 16-10-2021 midnight





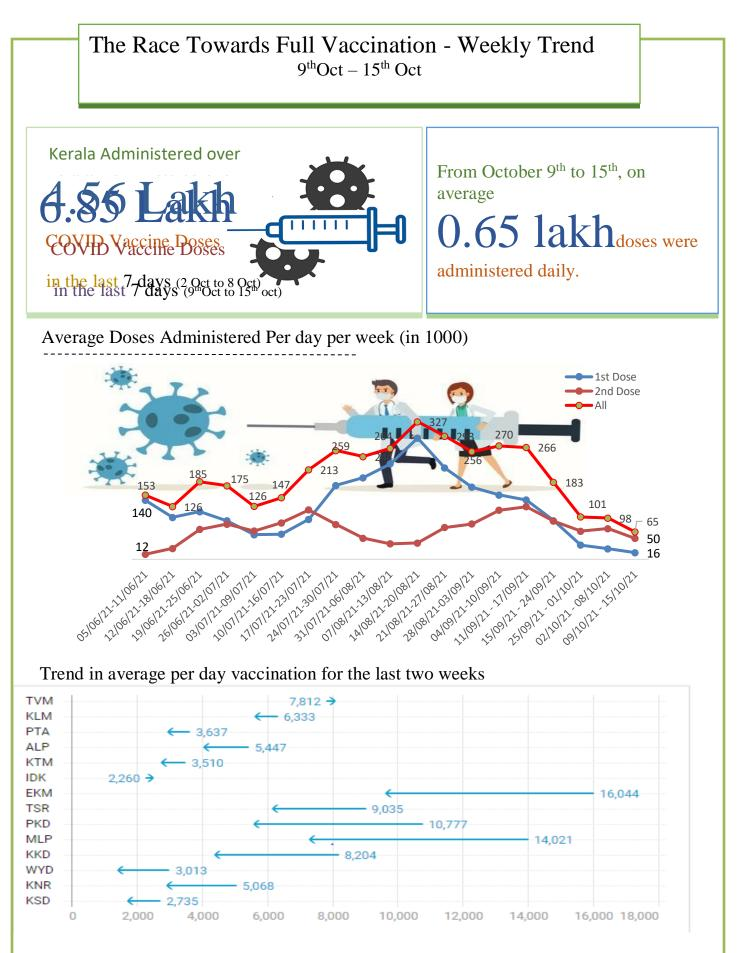
Are You Vaccinated? You Still Need to Practice: SMS

- Even after vaccination, follow COVID appropriate behavior
- Practice Social Distancing and greet without physical contact
- Always wear clean face mask
- Wash your hands thoroughly and frequently or use hand sanitizer
- Follow the current COVID 19 guidelines to prevent further spread
- Stay Safe. Stay Strong. Get Vaccinated



Even After Getting Vaccinated Keep Taking Precautions to Protect Your Self





Important Message to the Public

- a. Infection or infection rate is only a part and disease manifestation of disease is to be monitored
- b. Fatality among vaccinated people is very less. Disease severity among vaccinated people is less.
- c. People with comorbidity should be careful. Once detected covid positive they should get admitted and do not stay at home.
- *d.* Death among non-vaccinated people, especially people with comorbidity is because of late arrival in hospitals
- e. Diabetes and Hypertension together is the most common cause of patient death if they arrive late.
- *f.* Vaccinated people, only if symptomatic are advised to consult Doctor.
- g. Non Vaccinated people, if symptomatic, may do RTPCR test
- h. Antigen testing is only for emergency purpose
- *i.* Non vaccinated people with co-morbidities to do testing by RTPCR and consult doctor
- *j.* Repeat RTPCR is not needed among the people who are detected COVID positive in the previous 2 months
- k. All young person detected positive and at home isolation should do glucose test

		State Su	mmary till	17/10/2021	at 12 AM		
District		Target	First Dose	Percentage *	Second Dose	Percentage *	Total Doses Administered
Alappuzha		1704179	1506930	88%	760276	45%	2,267,206
Ernakulam		2954098	2923996	99%	1580574	54%	4,504,570
Idukki		869082	854374	98%	424845	49%	1,279,219
Kannur		1913861	1874870	98%	834346	44%	2,709,216
Kasaragod		992363	900462	91%	474076	48%	1,374,538
Kollam		2093511	1935888	92%	941335	45%	2,877,223
Kottayam		1665546	1467226	88%	731162	44%	2,198,388
Kozhikode		2499523	2317872	93%	1052868	42%	3,370,740
Malappuram		2988358	2791925	93%	1004546	34%	3,796,471
Palakkad		2140261	1968636	92%	822972	38%	2,791,608
Pathanamthit	ta	1036488	1042900	101%	618449	60%	1,661,349
Thiruvananth	apuram	2675400	2560071	96%	1411384	53%	3,971,455
Thrissur		2545664	2276641	89%	1126328	44%	3,402,969
Wayanad		659698	655344	99%	377392	57%	1,032,736
Grand Total		26738032	25077135	94%	12160553	45%	37,237,688
	*Revised target population(> 18 years) as per MOHFW is 2.67 crores *As per letter from Additional Secretary MOHFW- D O No 2317579/2021/Imm dated 15/09/2021						

TABLE1.TotalVaccinationdonein theStateason 16/10/2021 midnight

TABLE2. Covid-19 Vaccination Center Functional in the State as on 16/10/2021 midnight

DISTRICTS	Public	Private	Total
Alappuzha	87	9	96
Ernakulam	117	59	176
Idukki	45	9	54
Kannur	112	21	133
Kasaragod	91	7	98
Kollam	66	30	96
Kottayam	83	15	98
Kozhikode	97	31	128
Malappuram	65	16	81
Palakkad	69	17	86
Pathanamthitta	62	14	76
Thiruvananthapuram	17	29	46
Thrissur	101	37	138
Wayanad	55	2	57
GrandTotal	1067	296	1363

	6	0		
DISTRICT	1st DOSE	Percentage	2 _{ND} DOSE	Percentage FullyVaccinate d
Alappuzha	29005	100%	26440	91%
Ernakulam	85535	100%	73112	85%
Idukki	13547	100%	12622	93%
Kannur	40375	100%	36525	90%
Kasaragod	11608	100%	10505	90%
Kollam	36024	100%	32596	90%
Kottayam	38693	100%	34923	90%
Kozhikode	52722	100%	46129	87%
Malappuram	44815	100%	40393	90%
Palakkad	34667	100%	30765	89%
Pathanamthitta	29325	100%	24221	83%
Thiruvananthapuram	73398	100%	64171	87%
Thrissur	51904	100%	47768	92%
Wayanad	13973	100%	13015	93%
GrandTotal	555591	100%	493185	89%

TABLE3. Health Care Workers Coverage as on 16/10/2021 midnight

TABLE4.FrontlineworkersCoverageason16/10/2021midnight

DISTRICT	1 ^{sr} D OSE	Percentage	2 nd D OSE	Percentage FullyVaccina ted
Alappuzha	39108	100%	35652	91%
Ernakulam	54910	100%	48616	89%
Idukki	22982	100%	20532	89%
Kannur	41368	100%	39213	95%
Kasaragod	24610	100%	21876	89%
Kollam	42208	100%	37021	88%
Kottayam	32125	100%	29586	92%
Kozhikode	55251	100%	50343	91%
Malappuram	53899	100%	49730	92%
Palakkad	48084	100%	43986	91%
Pathanamthitta	25240	100%	21685	86%
Thiruvananthapuram	72946	100%	64398	88%
Thrissur	41896	100%	39607	95%
Wayanad	17017	100%	15766	93%
GrandTotal	571644	100%	518011	91%

	Ageappropriate group(≥45years)Coverageason17/10/2021,12AM						
Target	1 st dosecove rage	Percentage	2nd dose	Percentage FullyVaccin ated*			
960001	845589	88%	528910	55%			
1483234	1427667	96%	991121	67%			
431545	434809	101%	300495	70%			
965897	937318	97%	567977	59%			
435487	425451	98%	319659	73%			
1038759	1031938	99%	662049	64%			
902961	813636	90%	495188	55%			
1185845	1150601	97%	703450	59%			
1210980	1158273	96%	647738	53%			
1051934	954787	91%	548320	52%			
575669	585546	102%	454922	79%			
1366301	1286752	94%	913914	67%			
1271199	1216549	96%	757705	60%			
298546	302028	101%	245692	82%			
13178358	12570944	95%	8137140	62%			
	960001 1483234 431545 965897 435487 1038759 902961 1185845 1210980 1051934 575669 1366301 1271199 298546	Target dosecove rage 960001 845589 1483234 1427667 431545 434809 965897 937318 435487 425451 1038759 1031938 902961 813636 1185845 1150601 1210980 1158273 1051934 954787 575669 585546 1366301 1286752 1271199 1216549 298546 302028 13178358 12570944	Target dosecove rage 960001 845589 88% 1483234 1427667 96% 431545 434809 101% 965897 937318 97% 435487 425451 98% 1038759 1031938 99% 902961 813636 90% 1185845 1150601 97% 1210980 1158273 96% 1051934 954787 91% 575669 585546 102% 1366301 1286752 94% 1271199 1216549 96% 298546 302028 101% 13178358 12570944 95%	Targetdosecove rageno.96000184558988%5289101483234142766796%991121431545434809101%30049596589793731897%56797743548742545198%3196591038759103193899%66204990296181363690%4951881185845115060197%7034501210980115827396%647738105193495478791%548320575669585546102%4549221366301128675294%9139141271199121654996%757705298546302028101%245692131783581257094495%8137140			

$TABLE5.Age-AppropriateGroup ({\geq} 45 Years) Coverage as on 16/10/2021 midnight$

*Amongthosewhotook1stDose

 TABLE6.Age-AppropriateGroup(18-44Years)Coverageason16/10/2021midnight

18-44yearsCoverage as on17/10/21 at12 AM						
District	Target	First	tDose			
		1st Dose	Percentage	2nd	Percentagefu	
		Coverage		DoseCovera	llyvaccinated*	
				ge		
Alappuzha	744178	593228	80%	169274	23%	
Ernakulam	1470864	1355884	92%	467725	32%	
Idukki	437537	383036	88%	91196	21%	
Kannur	947964	855809	90%	190631	20%	
Kasaragod	556876	438793	79%	122036	22%	
Kollam	1054752	825718	78%	209669	20%	
Kottayam	762585	582772	76%	171465	22%	
Kozhikode	1313678	1059298	81%	252946	19%	
Malappuram	1777378	1534938	86%	266685	15%	
Palakkad	1088327	931098	86%	199901	18%	
Pathanamthitta	460819	402789	87%	117621	26%	
Thiruvananthapuram	1309099	1126975	86%	368901	28%	
Thrissur	1274465	966292	76%	281248	22%	
Wayanad	361152	322326	89%	102919	28%	
Grand Total	13559674	11378956	84%	3012217	22%	
*Amongthosewhohavetakenfirstdose						

TABLE7.Achievementfortheday16/10/2021midnight

DISTRICT	1 ^{ss} Dose	2 ^{na} Dose	Total
Alappuzha	1585	9888	11473
Ernakulam	4400	23250	27650
Idukki	539	5266	5805
Kannur	2499	11008	13507
Kasaragod	1032	4465	5497
Kollam	1145	6782	7927
Kottayam	1377	11133	12510
Kozhikode	3723	10689	14412
Malappuram	6503	12338	18841
Palakkad	2754	15486	18240
Pathanamthitta	628	7035	7663
Thiruvananthapuram	644	3742	4386
Thrissur	2374	19957	22331
Wayanad	683	4949	5632
GrandTotal	29886	145988	175874

** Vaccine stock details couldn't be downloaded from e-VIN portal as the portal is down.

TABLE9.COVIDVaccinationrelatedsites

support@cowin.gov.in https://www.cowin.gov.in/home https://dashboard.kerala.gov.in/ https://dhs.kerala.gov.in/https: //arogyakeralam.gov.in/https:/ /sha.kerala.gov.in/

TABLE 10. COVIDV accination related Helpline numbers

National/State/District	Line1	Line2	Line3
National Helpline	1075	+91 1123978046	0120 4473222
Disha	1056	04712552056	
StateCallCenter	04712309251	04712309252	04712309255
Thiruvananthapuram	9188610100	1077	
Kollam	04742797609	8589015556	
Pathanamthitta	04682222515	04682228220	
Alappuzha	04772239999		
Kottayam	04812565200	04812304800	04812581900
Idukki	18004255640	04862232220	04862233118
Ernakulam	9072303861		
Thrissur	9400066921	9400066922	9400066923
Palakkad	04912505264	04912505189	8943341439
Malappuram	04832733253	04832737858	04832733252
Kozhikode	7594001442		
Wayanad	04936202343	04936202375	9072510900
Kannur	04972700194		
Kasargod	9061076590	9061079244	9061078026