#### Management Guidelines for Short Febrile Illness including ILI







#### STATUTORY WARNING



- These slides are to be considered as a diagnostic and management aide.
- This aide is intended not to replace/bypass a systematic examination of the patient, but to help you to rapidly focus on the commonest priorities/ issues



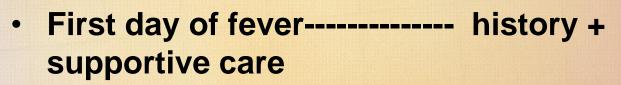


### Management of patients with Short Febrile Illness:

- Prompt OP based differential diagnosing/ screening of such patients for specific communicable diseases.
- Appropriate use of paracetamol (other antipyretics if specially indicated).
- Investigations if indicated.
- Supportive care
- Reporting to the IDSP system
- Advice to relatives/ public.
- Judicious follow-up.







- Fever more than 3 days-----may need investigation based approach
- Partly treated fever----investigation based approach





#### Remember!!!

First day initiation of treatment (
 without waiting for
 investigation/results) as per existing
 specific disease protocols may be
 needed in any of these situations







## First day (1-3day) fever for any patient

Check, and record vital signs......and

#### **SUSPECt**-the following

 Myocarditis:- PR/HR -tachycardia out of proportion to fever (expect 10 beats increase per deg F rise, or 18 bts/deg C, of temperature rise





- Broncho pneumonia:- RR- tachypnoea out of proportion to fever (Normal RR 16-24/min. Any RR above 30 /min- view with caution)
- In children view with caution any RR > 60 upto 2 months, > 50 -2mo to 1 yr, > 40 1yr to 5 yr, and > 30 in older children







#### Suspect...

Meningitis, Encephalitis:- Altered sensorium

A E S (Acute Encephalitis Syndrome)





#### Suspect...

 Impending shock:- BP – always check in any unduly sick patient





#### Suspect...

Sepsis:-Infants and children—observe for unconsolable cry, poor activity, sick look, and 'toxic' appearance. Ask about feeding, urine output



#### First day fever:



(Common foci of infection - look for the following)



- Meningitis ( neck stiffness in adults, altered sensorium/tense/bulging anterior fontanelle in children)
- Pneumonia (Tachypnoea/additional signs.. Xray signs only by Day-3)
- UTI ( rigor and chills)
  - Cellulitis & Sepsis (local examination

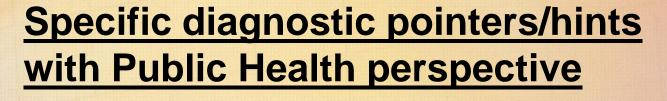


#### **Approaches:**

- With focus -----investigate and manage appropriately
- Without focus ----
  - With upper respiratory symptoms -Sore throat, rhinorrhoea, sneezing --- ILI, ARI, SARI— manage as per ABC guidelines, in children consider pertussis and diphtheria)
  - Without upper respiratory symptoms--- Consider Dengue fever , Malaria, Leptospirosis,
     Chikungunya, etc

ആരോഗ്യകേരളം

With rash--- think of Measles, Dengue, IMN,
 Rubella..



First consultation with fever and conjunctival congestion / jaundice / severe myalgia / muscle tenderness +/- 'high risk job'—? leptospirosis -- (Consider Doxycycline)







 Fever and severe myalgia /conjunctival congestion/rash

#### ? Dengue

 (Dengue rash — can be either a flushed appearance /petechiae like /measles like (but keep in mind possibility of a drug rash too)





- Fever with chills and rigor, especially on alternate days, splenomegaly/migrant patient —consider malaria, and use the treatment protocol
- Fever with a rash, toxic febrile look, no response to usual antibiotics ---look for the eschar...? Scrub typhus- consider appropriate investigations and Doxycycline





#### ESCHAR??????

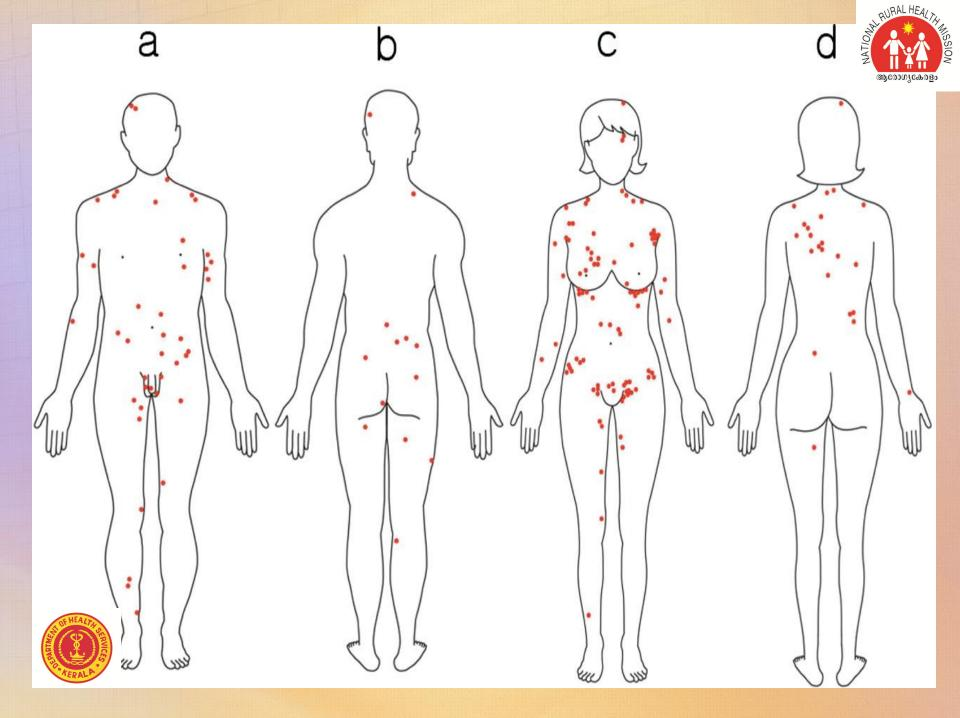


Eschar is dead tissue that falls off (sheds) from healthy skin. It is caused by a burn or cauterization.\*









# Actions if you suspect 'something unusual' in a patient in a crowded OPD, but want more time for a detailed examination:



- The patient should be segregated, and reexamined. In the meanwhile --
- Give symptomatic treatment for fever- single dose oral paracetamol (avoid injections),
- Orally hydrate
- Check BP(in adults) (in children look for perfusion

   sensorium, color and temperature of extremities,
   Capillary Refill Time(normal < 3 sec)</li>
- If you strongly suspect myocarditis/ ARDS/
   Encephalitis? –Refer the patient to higher centre





Investigation aide- When to test, Whom to test and Which tests..





 First three days--usually investigations are not required unless it is definitely indicated

 Uncomplicated/ not sick – Short Febrile Illness / ILI –no need for investigation





 If the patient looks 'sick', or has 'unusual' symptoms at any time--- do appropriate investigation.







 If your area has reports of any specific/ endemic diseases (Lepto/ Malaria/ DF/ AES/ scrub typhus) specifically screen for such diseases among patients coming from such areas

• Always communicate to the patient/relatives why you decide to investigate/not investigate, at that point of time.



#### **FEVER**

How to control??????



#### Control of the fever

- Tepid Sponging is very useful
- Paracetamol is the recommended antipyretic.
- Common formulations are
  - tablets of 500, 650 and 1000 mg,
  - syrups of 120, 125, 178, and 250mg per 5 ml,
  - drops of 100mg/ml.
  - Suppositories of 80/170/250 mg
  - In addition various 'cold remedies' contain additional 150mg/ml, 125 mg/5ml or 500 mg /tab, of paracetamol

- Recommended adult dose is 500-1000 mg q8h, max 4000 mg /day.
- In children, the recommended dose is 10-15 mg/ kg/dose, q4- 6 h orally.
- Therefore, it is recommended that the formulation, quantity( in ml rather than drops/ teaspoons in case of children) and frequency of dosing are clearly mentioned in the prescription, as well as explained to the patient /parents

 Injection Paracetamol has no clinical superiority to oral route, and is to be strongly discouraged, for the following additional reasons.

Chance of allergic reactions.

Unsafe injection practices and needle stick injury, risk to staff due to overloads in injection rooms.







- Paracetamol Injections should not be given for 'patient satisfaction', rather, the disadvantages and risks should be explained to them so that its overuse can be brought down. Paracetamol Suppositories are a safe alternative to injections
- Routine co-prescription of anti-emetics and H-2 blockers is not recommended along with paracetamol.





#### Follow up/review when?:

- Not improving in the expected time frame
- Getting worse in spite of appropriate treatment
- New symptoms appear-eg., rash, seizures, altered sensorium, jaundice, reduced urine output, etc.
- If there is a worsening on review, immediately decide to treat/refer up according to the facilities available at your institution

#### Supportive care – <u>Non Phamacological</u> <u>General Management of Fevers</u>

All patients with a febrile illnesses generally come with some state of dehydration and exhaustion due to lack of food/fluids, often enforced by care givers at home, or due to ignorance about the vital role of supportive care in any viral fever.

• Not taking adequate rest in a viral illness often is a cause of significant morbidity, and even mortality. Likewise, any patient with a co-morbidity has to be more closely monitored and cared for, whether in hospital, or at home.



### A. Fluids --Oral fluids are the safest

- 'Home available fluid' like kanji water, with some added salt and lime juice is the best in all situations except severe dehydration, and cholera. Small frequent quantities may be given repeatedly.
- This fluid type and rate of intake often reduces the need for anti- emetics
- IV fluids only for persistent vomiting, severe dehydration, paralytic ileus, shock, cholera, and patient clinically too sick to consciously drink.



#### **B. Sponging**

- Use tepid water
- Increase the body surface area being sponged as necessary.
- Cooling the forehead alone with a piece of cloth is not enough





- No restriction, on the other hand, steady intake of warm, soft well cooked nutritious home available food, is to be specifically advised
- The only advice is-'Smaller quantity at a time, distributed more frequently'





#### D. Rest



- Rest is one of the most important factors helping recovery
- Advise rest till the patient is symptom free.
   Children should not be sent to school





## Things not to be done in fever management

- Use of covering dresses/ blankets, caps, etc, in children as these can contribute to rapid rise of body temperature, and febrile fits
- Food and fluid restriction
- Going to work/ school, or any exertion







- Fever is a symptom, and not a diseasefear not the fever, but be careful about the cause
- The commonest fevers are 'viral fevers' which do not require multiple medications or various tests.,
- Most viral fevers take 3-5 days to recover.
- Even paracetamol, the simplest remedy for fevers should preferably be taken according to the doctors advice.



- Supportive care is a very important part of viral fever management both in hospital, and at home
- These measures will help you to improve much faster, and feel much less fatigue after the fever comes down





- steady intake of warm oral fluids eg thick kanji water with salt, lime juice, tender coconut water, in preference to black tea, black coffee, jeera water, etc
- continuous intake of small frequent portions of warm, well cooked soft ,nutritious food, and locally available fruits.
- Rest till totally symptom free, as it will help you to recover faster, and also prevent spread of the fever to others.







- Do not compel the doctors to give you injections/ iv drips for fever treatment, as these are not always essential. They can also cause unwanted side effects like shivering, pain, dizziness, or dangerous reactions
- injections do not work faster or better than oral paracetamol





## when to report to hospital after starting treatment

- not improving in the expected time
- getting worse in spite of good treatment and supportive care
- Onset of unusual symptoms like rash, fits, bleeding from any site, jaundice, reduced quantity of urine, breathing difficulty, and altered behaviour etc.
- Not able to take food.





- Self medication is a dangerous habit. Over the counter medication is to be avoided.
- Covering the nose and mouth while coughing or sneezing, and washing your hands often with soap and water, will reduce the spread of many viral fevers, and respiratory infections to others at home / those around you.

ആരോഗ്യകേരളം



### Some danger signs in a patient with fever

- Rash
- Fits
- Bleeding from any site
- Jaundice
- Reduced quantity of urine
- Breathing difficulty
- Altered behaviour etc.





#### **ABBREVIATIONS**

5	IDSP	INTEGRATED DISEASE SURVEILENCE PROJECT	
	ABC	ABC guidelines for H1N1 management	
	UTI	URINARY TRACT INFECTIONS	
	ARI	ACUTE RESPIRATORY INFECTIONS	
	ARDS	ADULT RESPIRATORY DISTRESS SYNDROME	
	IMN	INFECTIOUS MONONUCLEOSIS	
	ILI	INFLUENZA LIKE ILLNESS	
EALTH GERVIO	SARI	SEVERE ACUTE RESPIRATORY INFECTIONS	





#### The **Team FEVER!**



					ആരോഗൃകേരളം
SI No	Name	Designation, Office	8	Dr Neelima	Cons, Paed, Dist Model Hospital,
1	Dr Amar Fettle	State Nodal Officer H1N1, & Team			Peroorkada
2	Dr Anuja	Coordinator	10	Dr Raj Mohan	Prof of Paed, SATH, MC Tvm
		Associate Prof, Community Med, MC		Dr Roop Chand	Jr Cons, Asst Surgeon,
		Tvm			GH, Attingal
3	Dr Asokan	Sr Cons., Med., GH Tvm	11	Dr Santosh Kumar GR,	Consultant , Radio- Health NRHM
4	Dr Aswini Kumar	Prof of Medicine, MC,Tvm	12	Dr Sheela	HOD, Inf Diseases, MC
5	Dr Bennet Xylem	Consultant-Paed, THQH Neyyatinkara	13	Mathew  Dr Sukumaran	State Epidemiologist,
6	Dr Lalitha Kailas	Prof & HOD Paed,			SSU, IDSP, DHS office
7	Dr Meena	Cons., Med, GH Tvm	14	Dr Suresh	Cons. Paed, & Supt, GH Parassala
	Kumari				



### Thank You !!



