

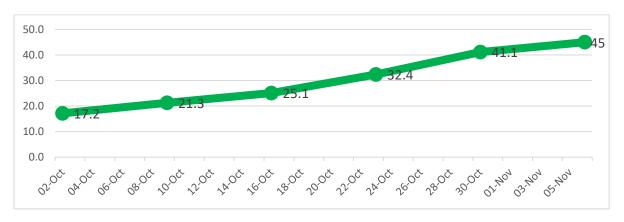
COVID 19 Weekly Bulletin

9th November 2020

State Summary

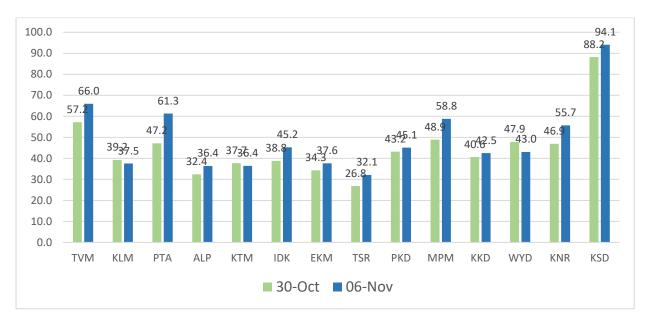
Parameter	Cumulative as on 8 th November	Nov 1-7 th (7 days)
Total Cases	486109	48346
Total Recovered	402477	55510
Total Deaths	1692	183
Total Tests Performed	5098433	403374

Doubling Time (7 days trajectory, Cumulative Cases) - Trend

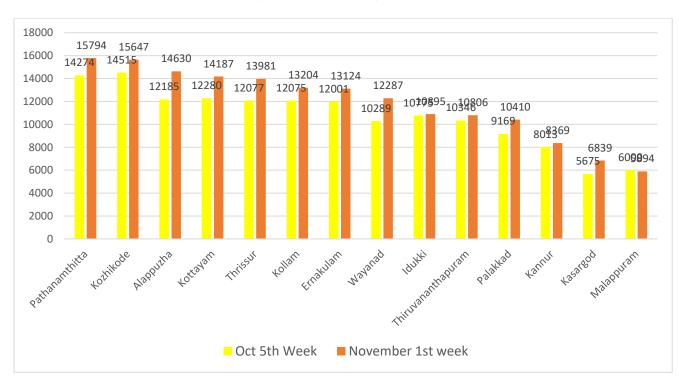




Trend of District wise Doubling Time (Cumulative Cases, 7 days trajectory)

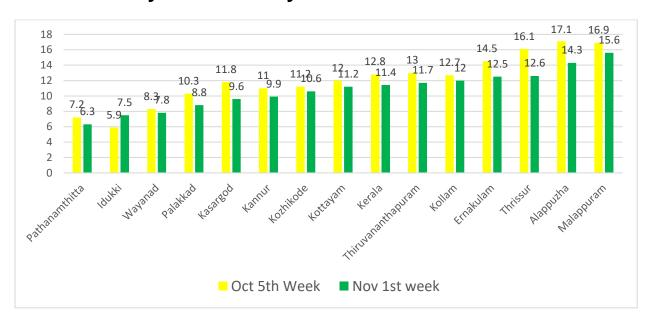


Tests per Million- Weekly data (7 days)





Test Positivity Rate- Weekly data



Process Indicators

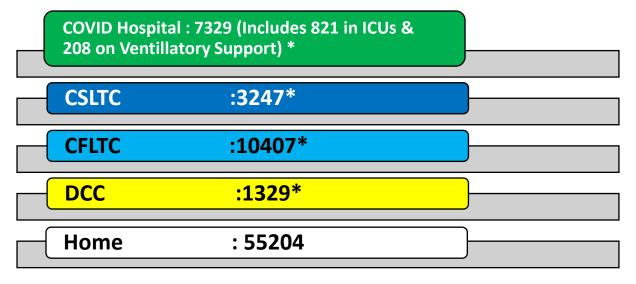
Indicators	Cumulative
Total Number of Personnel's Trained	1086677
Total Number of IEC materials generated	602529
Total Number of Clusters identified	610
Total Number of Clusters declared as Inactive	417
Total additional HR deployed	13223
Total Number of psychological counselling provided	4633773
Total Number of Telemedicine consultation provided	53606
Total Number of House visits by volunteers	11044959*

^{*}from August onwards



Distribution of Active Cases

Total active Cases: 83208 (7th Nov)



*Total ICU beds in state: 9258, Total Ventilators in state: 3715, Total CFLTC Beds: 23862, CSLTC Beds: 7857, DCC beds: 6185

Health Advisory on Sabarimala Pilgrimage in the context of COVID Available at: http://www.health.kerala.gov.in

