

COVID-19 OUTBREAK CONTROL AND PREVENTION STATE CELL HEALTH&FAMILY WELFARE DEPARTMENT Govt of Kerala

www.health.kerala.gov.in

www.dhs.kerala.gov.in

controlroomdhskerala@gmail.com

*KeralaHEALTH-COVID-19 DAILY VACCINATION BULLETIN*Date: 26/09/2021

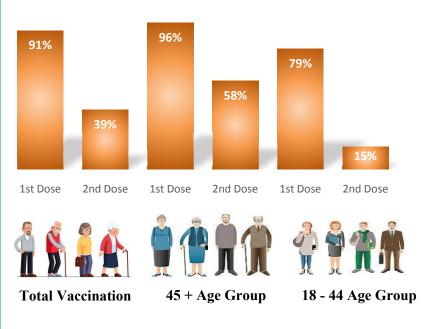
OUR HEALTH OUR RESPONSIBILTY VACCINE ADVISORY

- People who are vaccinated with Covid Vaccine are reported to have reduced Covid related ICU admissions, serious disease and death.
- · Early vaccination is useful to safeguard our life from this deadly disease.
- Vaccination sessions are planned as per the availability of vaccine. All are requested to cooperate.
- After receiving the first dose, second dose of Covishield vaccine is to be taken between 12–16 weeks and second dose of Covaxin between 4-6 weeks.
- · Covid vaccination is currently available to all above the age of 18.
- Vaccination is available free of cost in all Government covid vaccination centers, and at a nominal rate (as per the GoI order F.No.2079203/2021/Immunization) in selected private Hospitals.
- ENSURE ALL YOUR ELIGIBLE FAMILY MEMBERS ARE PROTECTED BY RECEIVING ANY OF THE AVAILABLE COVID VACCINE.
- "BOTH COVAXIN AND COVISHIELD ARE EQUALLY EFFECTIVE AND SAFE"
- "BE FULLY PROTECTED GET THE SECOND DOSE AT YOUR SCHEDULED TIME"

ANALYSIS

COVID-19 mass vaccinations are showing signs of preventing illness and steep decline in cases and hospital admissions in countries which done vaccination. Kerala started its vaccination for health care workers from January 16, 2021. The COVID-19 Vaccines Operational Guidelines issued by the Ministry of Health and Family Welfare, Govt. of India, 28th December 2020 and all subsequent Guidelines issued by Ministry of Health and Family Welfare, Govt of India are followed at the sites and all vaccination lanes

Summary of COVID Vaccine Administered as on 26-09-2021 midnight



91% of eligible population vaccinated with a single dose till September 26

91%

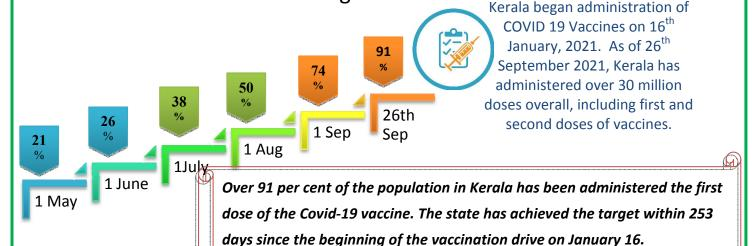
39% of eligible population vaccinated with double dose till September 26



State has vaccinated more than **96%** of people aged more than 45 years with a single dose



Time Line of Vaccination Coverage



Health Care Workers and Front-Line Workers Vaccinated



100% -1st Dose

88% -2nd Dose



100% -1st Dose

89% -2nd Dose



88%, 89%

100%

• 100% health care workers and Frontline workers have had at least one dose of vaccination

• 88% health care workers and 89% Front-line workers are fully Vaccinated



Health Care Worker



Front-Line Worker

Are You Vaccinated? You Still Need to Practice: SMS



- Even after vaccination, follow COVID appropriate behavior
- Practice Social Distancing and greet without physical contact
- Always wear clean face mask
- Wash your hands thoroughly and frequently or use hand sanitizer
- Follow the current COVID 19 guidelines to prevent further spread
- Stay Safe. Stay Strong. Get Vaccinated

Even After Getting Vaccinated Keep Taking Precautions to Protect Your Self



GET VACCINATED



WASH YOUR HANDS



WEAR A MASK



KEEP YOUR DISTANCE

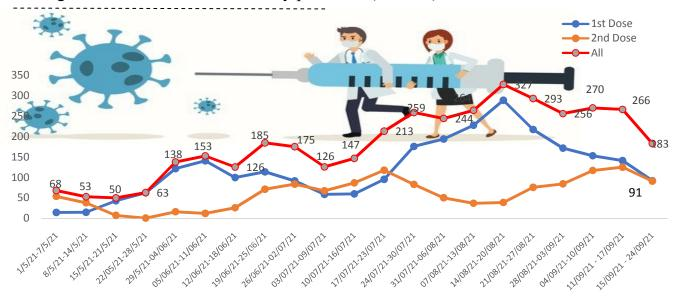
The Race Towards Full Vaccination - Weekly Trend 18 Sep – 24 Sep



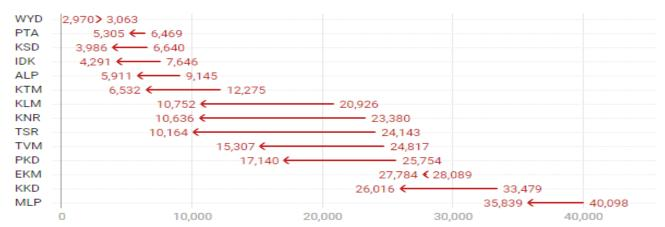
From September 18 to 24, on average

1.83 lakhdoses were administered daily.

Average Doses Administered Per day per week (in 1000)



Trend in average per day vaccination for the last two weeks



Important Message to the Public

- a. Infection or infection rate is only a part and disease manifestation of disease is to be monitored
- b. Fatality among vaccinated people is very less. Disease severity among vaccinated people is less.
- c. People with comorbidity should be careful. Once detected covid positive they should get admitted and do not stay at home.
- d. Death among non-vaccinated people, especially people with comorbidity is because of late arrival in hospitals
- e. Diabetes and Hypertension together is the most common cause of patient death if they arrive late.
- f. Vaccinated people, only if symptomatic are advised to consult Doctor.
- g. Non Vaccinated people, if symptomatic, may do RTPCR test
- h. Antigen testing is only for emergency purpose
- i. Non vaccinated people with co-morbidities to do testing by RTPCR and consult doctor
- j. Repeat RTPCR is not needed among the people who are detected COVID positive in the previous 2 months
- k. All young person detected positive and at home isolation should do glucose test

	State Sur	mmary till	26/09/2021	at 12 AM		
District	Target	First Dose	Percentage *	Second Dose	Percentage *	Total Doses Administered
Alappuzha	1791004	1484842	83%	645996	36%	2,130,838
Ernakulam	2845479	2845479	100%	1319948	46%	4,165,427
Idukki	901797	839829	93%	379461	42%	1,219,290
Kannur	2014568	1843683	92%	754911	37%	2,598,594
Kasaragod	995252	883931	89%	430599	43%	1,314,530
Kollam	2159675	1904187	88%	819856	38%	2,724,043
Kottayam	1665546	1448626	87%	661728	40%	2,110,354
Kozhikode	2444407	2264074	93%	930686	38%	3,194,760
Malappuram	2910665	2659977	91%	870785	30%	3,530,762
Palakkad	2209869	1911112	86%	677881	31%	2,588,993
Pathanamthitta	1038180	1029052	99%	555938	54%	1,584,990
Thiruvananthapuram	2721461	2515823	92%	1251234	46%	3,767,057
Thrissur	2558964	2244985	88%	963072	38%	3,208,057
Wayanad	657813	646204	98%	328245	50%	974,449
Grand Total	26829120	24521804	91%	10590340	39%	35,112,144
*Target population(> 18 years) as per MOHFW is 2.87 crores						

TABLE2.Covid-19 Vaccination Center Functional in the State as on 26/09/21midnight

DISTRICTS	Public	Private	Total
Alappuzha	26	3	29
Ernakulam	7	26	33
Idukki	8	1	9
Kannur	0	16	16
Kasaragod	53	1	54
Kollam	101	22	123
Kottayam	0	4	4
Kozhikode	21	38	59
Malappuram	2	11	13
Palakkad	3	7	10
Pathanamthitta	3	1	4
Thiruvananthapuram	40	28	68
Thrissur	2	17	19
Wayanad	0	0	0
GrandTotal	266	175	441

TABLE3.Health Care Workers Coverage as on 26/09/21 midnight

DISTRICT	DOSE	Percentage	2ND DOSE	Percentage Fully Vaccinated
Alannuzha	20004	100%	26155	
Alappuzha	29004		26155	90%
Ernakulam	85533	100%	71931	84%
Idukki	13544	100%	12465	92%
Kannur	40374	100%	36191	90%
Kasaragod	11608	100%	10386	89%
Kollam	36022	100%	32136	89%
Kottayam	38692	100%	34533	89%
Kozhikode	52719	100%	45349	86%
Malappuram	44809	100%	39620	88%
Palakkad	34667	100%	30267	87%
Pathanamthitta	29324	100%	23780	81%
Thiruvananthapuram	73390	100%	63289	86%
Thrissur	51903	100%	47145	91%
Wayanad	13973	100%	12884	92%
GrandTotal	555562	100%	486131	88%

TABLE4.Front line workers Coverage as on 26/09/21 midnight

DISTRICT	1 ST D OSE	Percentage	2 nd D OSE	Percentage Fully Vaccinated
Alappuzha	39099	100%	35317	90%
Ernakulam	54908	100%	47894	87%
Idukki	22977	100%	20210	88%
Kannur	41368	100%	38942	94%
Kasaragod	24609	100%	21644	88%
Kollam	42203	100%	36458	86%
Kottayam	32121	100%	29339	91%
Kozhikode	55248	100%	49535	90%
Malappuram	53898	100%	49117	91%
Palakkad	48080	100%	43422	90%
Pathanamthitta	25240	100%	21242	84%
Thiruvananthapuram	72932	100%	62555	86%
Thrissur	41895	100%	39252	94%
Wayanad	17017	100%	15557	91%
GrandTotal	571595	100%	510484	89%
_				

TABLE5.Age-Appropriate Group (≥45Years) Coverage as on 26/09/21 midnight

Age appropriate group (≥45years) Coverage as on 27/09/2021,12AM					
District	Target	1 st dose coverage	Percentage	2nd dose	Percentage Fully Vaccinated*
Alappuzha	939381	838225	89%	482664	51%
Ernakulam	1410526	1410526	100%	885388	63%
Idukki	431545	430758	99.8%	281384	65%
Kannur	957707	929231	97%	536731	56%
Kasaragod	422846	422846	100%	306999	73%
Kollam	1068579	1022308	96%	608497	57%
Kottayam	902961	808188	90%	472757	52%
Kozhikode	1138145	1138145	100%	647385	57%
Malappuram	1133287	1133287	100%	595069	53%
Palakkad	996439	941444	94%	487833	49%
Pathanamthitta	584640	581655	99%	428114	73%
Thiruvananthapuram	1332129	1273404	96%	844640	63%
Thrissur	1284499	1206993	94%	696770	54%
Wayanad	300436	300436	100%	234349	78%
GrandTotal	12903120	12437446	96%	7508580	58%
*Amongthosewhotook1stDose					

TABLE6. Age-Appropriate Group (18-44 Years) Coverage as on 26/09/21 midnight

18-44yearsCoverage as on27/09/21 at12 AM					
District	Target	First Dose			
		1st Dose Coverage	Percentage	2nd Dose Coverage	Percentage fully vaccinated*
Alappuzha	851623	578514	68%	101860	12%
Ernakulam	1349393	1294512	96%	314735	23%
Idukki	470252	372550	79%	65402	14%
Kannur	1056861	832710	79%	143047	14%
Kasaragod	572406	424868	74%	91570	16%
Kollam	1091096	803654	74%	142765	13%
Kottayam	762585	569625	75%	125099	16%
Kozhikode	1306262	1017962	78%	188417	14%
Malappuram	1777378	1427983	80%	186979	11%
Palakkad	1213430	886921	73%	116359	10%
Pathanamthitta	453540	392833	87%	82802	18%
Thiruvananthapuram	1389332	1096097	79%	280750	20%
Thrissur	1274465	944194	74%	179905	14%
Wayanad	357377	314778	88%	65455	18%
GrandTotal	13926000	10957201	79%	2085145	15%
*Amongthosewhohavetakenfirstdose					

TABLE7.Achievement for the day 26/09/21 midnight

DISTRICT	1 Dose	2 Dose	Total
Alappuzha	284	733	1017
Ernakulam	3524	3574	7098
Idukki	317	749	1066
Kannur	478	340	818
Kasaragod	693	1788	2481
Kollam	17927	2784	20711
Kottayam	26	463	489
Kozhikode	498	607	1105
Malappuram	569	634	1203
Palakkad	559	806	1365
Pathanamthitta	32	93	125
Thiruvananthapuram	2213	4460	6673
Thrissur	194	2191	2385
Wayanad	0	2	2
GrandTotal	27314	19224	46538

^{**} Vaccine stock details couldn't be downloaded from e-VIN portal as the portal is down.

TABLE9.COVID Vaccination related sites

support@cowin.gov.in

https://www.cowin.gov.in/home

https://dashboard.kerala.gov.in/

https://dhs.kerala.gov.in/https:

//arogyakeralam.gov.in/https:/

/sha.kerala.gov.in/

TABLE10.COVID Vaccination related Helpline numbers

National/State/District	Line1	Line2	Line3
National Helpline	1075	+91 1123978046	0120 4473222
Disha	1056	04712552056	
StateCallCenter	04712309251	04712309252	04712309255
Thiruvananthapuram	9188610100	1077	
Kollam	04742797609	8589015556	
Pathanamthitta	04682222515	04682228220	
Alappuzha	04772239999		
Kottayam	04812565200	04812304800	04812581900
Idukki	18004255640	04862232220	04862233118
Ernakulam	9072303861		
Thrissur	9400066921	9400066922	9400066923
Palakkad	04912505264	04912505189	8943341439
Malappuram	04832733253	04832737858	04832733252
Kozhikode	7594001442		
Wayanad	04936202343	04936202375	9072510900
Kannur	04972700194		
Kasargod	9061076590	9061079244	9061078026