

COVID-19 OUTBREAK CONTROL AND PREVENTION STATE CELL HEALTH&FAMILY WELFARE DEPARTMENT Govt of Kerala

www.health.kerala.gov.in

www.dhs.kerala.gov.in

controlroomdhskerala@gmail.com

*KeralaHEALTH-COVID-19 DAILY VACCINATION BULLETIN*Date: 27/09/2021

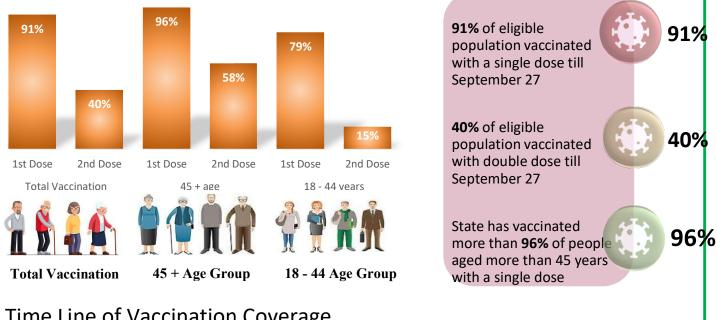
OUR HEALTH OUR RESPONSIBILTY VACCINE ADVISORY

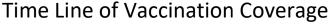
- People who are vaccinated with Covid Vaccine are reported to have reduced Covid related ICU admissions, serious disease and death.
- Early vaccination is useful to safeguard our life from this deadly disease.
- · Vaccination sessions are planned as per the availability of vaccine. All are requested to cooperate.
- After receiving the first dose, second dose of Covishield vaccine is to be taken between 12–16 weeks and second dose of Covaxin between 4-6 weeks.
- · Covid vaccination is currently available to all above the age of 18
- Vaccination is available free of cost in all Government covid vaccination centers, and at a nominal rate (as per the GoI order F.No.2079203/2021/Immunization) in selected private Hospitals.
- ENSURE ALL YOUR ELIGIBLE FAMILY MEMBERS ARE PROTECTED BY RECEIVING ANY OF THE AVAILABLE COVID VACCINE.
- "BOTH COVAXIN AND COVISHIELD ARE EQUALLY EFFECTIVE AND SAFE"
- "BE FULLY PROTECTED GET THE SECOND DOSE AT YOUR SCHEDULED TIME"

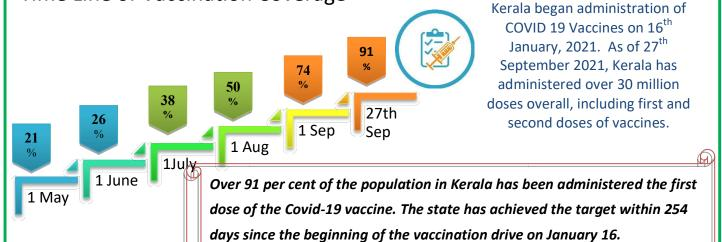
ANALYSIS

COVID-19 mass vaccinations are showing signs of preventing illness and steep decline in cases and hospital admissions in countries which done vaccination. Kerala started its vaccination for health care workers from January 16, 2021. The COVID-19 Vaccines Operational Guidelines issued by the Ministry of Health and Family Welfare, Govt. of India, 28th December 2020 and all subsequent Guidelines issued by Ministry of Health and Family Welfare, Govt of India are followed at the sites and all vaccination lanes

Summary of COVID Vaccine Administered as on 27-09-2021 midnight







Health Care Workers and Front-Line Workers Vaccinated



88% -2nd Dose



100% -1st Dose

89% -2nd Dose 100%



88%, 89%

 100% health care workers and Frontline workers have had at least one dose of vaccination

 88% health care workers and 89% Front-line workers are fully Vaccinated



Health Care Worker



Front-Line Worker

Are You Vaccinated? You Still Need to Practice: SMS



- Even after vaccination, follow COVID appropriate behavior
- Practice Social Distancing and greet without physical contact
- Always wear clean face mask
- Wash your hands thoroughly and frequently or use hand sanitizer
- Follow the current COVID 19 guidelines to prevent further spread
- Stay Safe. Stay Strong. Get Vaccinated

Even After Getting Vaccinated Keep Taking Precautions to Protect Your Self



GET VACCINATED



WASH YOUR HANDS



WEAR A MASK



KEEP YOUR DISTANCE

The Race Towards Full Vaccination - Weekly Trend 18 Sep – 24 Sep



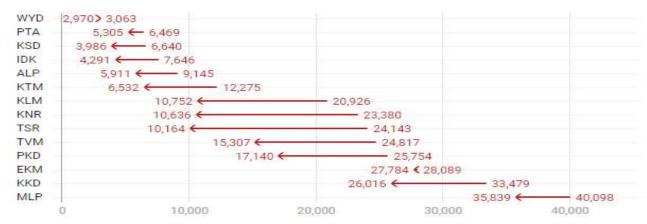
From September 18 to 24, on average

1.83 lakhdoses were administered daily.

Average Doses Administered Per day per week (in 1000)



Trend in average per day vaccination for the last two weeks



Important Message to the Public

- a. Infection or infection rate is only a part and disease manifestation of disease is to be monitored
- b. Fatality among vaccinated people is very less. Disease severity among vaccinated people is less.
- c. People with comorbidity should be careful. Once detected covid positive they should get admitted and do not stay at home.
- d. Death among non-vaccinated people, especially people with comorbidity is because of late arrival in hospitals
- e. Diabetes and Hypertension together is the most common cause of patient death if they arrive late.
- f. Vaccinated people, only if symptomatic are advised to consult Doctor.
- g. Non Vaccinated people, if symptomatic, may do RTPCR test
- h. Antigen testing is only for emergency purpose
- Non vaccinated people with co-morbidities to do testing by RTPCR and consult doctor
- j. Repeat RTPCR is not needed among the people who are detected COVID positive in the previous 2 months
- k. All young person detected positive and at home isolation should do glucose test

TABLE1.Total Vaccination done in the State as on 26/09/21 midnight

	State Su	mmary till	27/09/2021	at 12 AM		
District	Target	First Dose	Percentage *	Second Dose	Percentage *	Total Doses Administered
Alappuzha	1791004	1485603	83%	647246	36%	21,32,849
Ernakulam	2851003	2851003	100%	1332077	47%	41,83,080
Idukki	901797	840220	93%	380656	42%	12,20,876
Kannur	2014568	1844234	92%	755695	38%	25,99,929
Kasaragod	995369	884756	89%	433084	44%	13,17,840
Kollam	2159675	1905047	88%	820948	38%	27,25,995
Kottayam	1665546	1449255	87%	663177	40%	21,12,432
Kozhikode	2444925	2266248	93%	934215	38%	32,00,463
Malappuram	2911516	2664964	92%	873566	30%	35,38,530
Palakkad	2209869	1913440	87%	680843	31%	25,94,283
Pathanamthitta	1038180	1029227	99%	556619	54%	15,85,846
Thiruvananthapuram	2721461	2517384	93%	1254830	46%	37,72,214
Thrissur	2558964	2247168	88%	966890	38%	32,14,058
Wayanad	657844	646403	98%	330090	50%	9,76,493
Grand Total	26831618	24544952	91%	10629936	40%	3,51,74,888
*Target population(> 18 years) as per MOHFW is 2.87 crores						

TABLE2.Covid-19 Vaccination Center Functional in the State as on 27/09/21 midnight

DISTRICTS	Public	Private	Total
Alappuzha	0	8	8
Ernakulam	102	51	153
Idukki	16	7	23
Kannur	9	21	30
Kasaragod	78	4	82
Kollam	42	20	62
Kottayam	29	13	42
Kozhikode	90	38	128
Malappuram	5	13	18
Palakkad	8	15	23
Pathanamthitta	5	11	16
Thiruvananthapuram	39	31	70
Thrissur	117	28	145
Wayanad	0	2	2
GrandTotal	540	262	802

TABLE3.Health Care Workers Coverage as on 27/09/21 midnight

DISTRICT	1st DOSE	Percentage	2 _{ND} DOSE	Percentage Fully Vaccinated
Alappuzha	29004	100%	26162	90%
Ernakulam	85534	100%	71994	84%
Idukki	13544	100%	12468	92%
Kannur	40374	100%	36195	90%
Kasaragod	11608	100%	10388	89%
Kollam	36022	100%	32145	89%
Kottayam	38692	100%	34541	89%
Kozhikode	52719	100%	45377	86%
Malappuram	44809	100%	39647	88%
Palakkad	34667	100%	30284	87%
Pathanamthitta	29324	100%	23784	81%
Thiruvananthapuram	73390	100%	63319	86%
Thrissur	51903	100%	47190	91%
Wayanad	13973	100%	12890	92%
GrandTotal	555563	100%	486384	88%

TABLE4.Front line workers Coverage as on 27/09/21 midnight

DISTRICT	1 ST DOSE	Percentage	2 nd DOSE	Percentage Fully Vaccinated
Alappuzha	39099	100%	35326	90%
Ernakulam	54909	100%	47915	87%
Idukki	22977	100%	20222	88%
Kannur	41368	100%	38944	94%
Kasaragod	24609	100%	21658	88%
Kollam	42203	100%	36469	86%
Kottayam	32122	100%	29344	91%
Kozhikode	55248	100%	49575	90%
Malappuram	53898	100%	49134	91%
Palakkad	48080	100%	43436	90%
Pathanamthitta	25240	100%	21246	84%
Thiruvananthapuram	72932	100%	62612	86%
Thrissur	41895	100%	39271	94%
Wayanad	17017	100%	15575	92%
GrandTotal	571597	100%	510727	89%

 $TABLE5.Age ext{-}Appropriate Group ($\geq 45 Years) Coverage as on 27/09/21 midnight$

Age appropriate group (≥45years) Coverage as on 28/09/2021,12AM					
District	Target	1 st dose coverage	Percentage	2nd dose	Percentage Fully Vaccinated*
Alappuzha	939381	838453	89%	483221	51%
Ernakulam	1411507	1411507	100%	891198	63%
Idukki	431545	430835	99.8%	282109	65%
Kannur	957707	929396	97%	537082	56%
Kasaragod	422963	422963	100%	307576	73%
Kollam	1068579	1022570	96%	609128	57%
Kottayam	902961	808341	90%	473264	52%
Kozhikode	1138663	1138663	100%	649712	57%
Malappuram	1134138	1134138	100%	596332	53%
Palakkad	996439	941965	95%	489807	49%
Pathanamthitta	584640	581692	99%	428557	73%
Thiruvananthapuram	1332129	1273817	96%	846238	64%
Thrissur	1284499	1207697	94%	698374	54%
Wayanad	300467	300467	100%	234686	78%
GrandTotal	12905618	12442504	96%	7527284	58%
*Amongthosewhotook1stDose					

TABLE6. Age-Appropriate Group (18-44 Years) Coverage as on 27/09/21 midnight

18-44 years Coverage as on 28/09/21 at 12 AM						
District	Target	First Dose				
		1st Dose Coverage	Percentage	2nd Dose Coverage	Percentage fully vaccinated*	
Alappuzha	851623	579047	68%	102537	12%	
Ernakulam	1349393	1299053	96%	320970	24%	
Idukki	470252	372864	79%	65857	14%	
Kannur	1056861	833096	79%	143474	14%	
Kasaragod	572406	425576	74%	93462	16%	
Kollam	1091096	804252	74%	143206	13%	
Kottayam	762585	570100	75%	126028	17%	
Kozhikode	1306262	1019618	78%	189551	15%	
Malappuram	1777378	1432119	81%	188453	11%	
Palakkad	1213430	888728	73%	117316	10%	
Pathanamthitta	453540	392971	87%	83032	18%	
Thiruvananthapuram	1389332	1097245	79%	282661	20%	
Thrissur	1274465	945673	74%	182055	14%	
Wayanad	357377	314946	88%	66939	19%	
GrandTotal	13926000	10975288	79%	2105541	15%	
*Amongthosewhohavetakenfirstdose						

TABLE7.Achievement for the day 26/09/21 midnight

DISTRICT	1 Dose	2 ^m Dose	Total
Alappuzha	761	1250	2011
Ernakulam	5521	12126	17647
Idukki	391	1194	1585
Kannur	551	784	1335
Kasaragod	810	2434	3244
Kollam	856	1092	1948
Kottayam	629	1449	2078
Kozhikode	2174	3529	5703
Malappuram	4987	2780	7767
Palakkad	2328	2960	5288
Pathanamthitta	175	681	856
Thiruvananthapuram	1561	3596	5157
Thrissur	2183	3818	6001
Wayanad	199	1845	2044
GrandTotal	23126	39538	62664

^{**} Vaccine stock details couldn't be downloaded from e-VIN portal as the portal is down.

TABLE9.COVID Vaccination related sites

support@cowin.gov.in

https://www.cowin.gov.in/home

https://dashboard.kerala.gov.in/

https://dhs.kerala.gov.in/https:

//arogyakeralam.gov.in/https:/

/sha.kerala.gov.in/

$TABLE 10. COVID\ Vaccination\ related\ Helpline\ numbers$

National/State/District	Line1	Line2	Line3
National Helpline	1075	+91 1123978046	0120 4473222
Disha	1056	04712552056	
StateCallCenter	04712309251	04712309252	04712309255
Thiruvananthapuram	9188610100	1077	
Kollam	04742797609	8589015556	
Pathanamthitta	04682222515	04682228220	
Alappuzha	04772239999		
Kottayam	04812565200	04812304800	04812581900
Idukki	18004255640	04862232220	04862233118
Ernakulam	9072303861		
Thrissur	9400066921	9400066922	9400066923
Palakkad	04912505264	04912505189	8943341439
Malappuram	04832733253	04832737858	04832733252
Kozhikode	7594001442		
Wayanad	04936202343	04936202375	9072510900
Kannur	04972700194		
Kasargod	9061076590	9061079244	9061078026