

COVID-19 OUTBREAK CONTROL AND PREVENTION STATE CELL HEALTH & FAMILY WELFARE DEPARTMENT Govt of Kerala www.health.kerala.gov.in

www.dhs.kerala.gov.in

controlroomdhskerala@gmail.com

KeralaHEALTH-COVID-19DAILY VACCINATION BULLETIN Date:15/10/2021

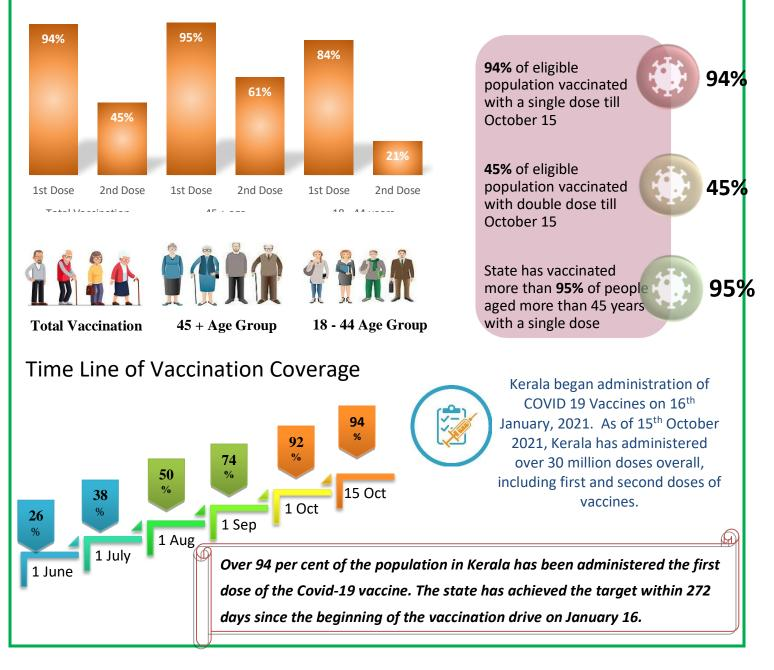
OUR HEALTH OUR RESPONSIBILTY VACCINE ADVISORY

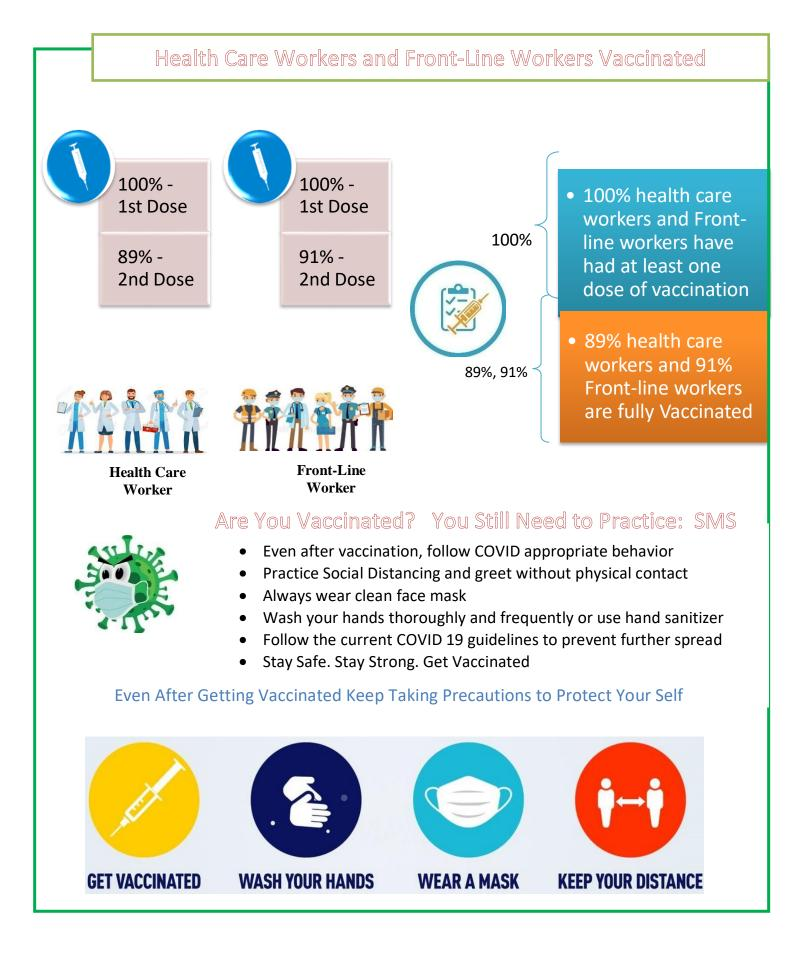
- People who are vaccinated with Covid Vaccine are reported to have reduced Covid related ICU admissions, serious disease and death.
- Early vaccination is useful to safeguard our life from this deadly disease.
- · Vaccination sessions are planned as pertheavailability of vaccine. All are requested to cooperate.
- After receiving the first dose, second dose of Covishield vaccine is to be taken between 12–16 weeks and second dose of Covaxin between 4-6weeks.
- Covid vaccination is currently available to all above the age of 18
- Vaccination is available free of cost in all Government covid vaccination centers, and at a nominal rate (as per the Gol order F.No.2079203/2021/Immunization) in selected private Hospitals.
- ENSURE ALL YOUR ELIGIBLE FAMILY MEMBERS ARE PROTECTED BY RECEIVING ANY OF THE AVAILABLE COVID VACCINE.
- * "BOTH COVAXIN AND COVISHIELD ARE EQUALLY EFFECTIVE AND SAFE"
- * "BE FULLY PROTECTED GET THE SECOND DOSE AT YOUR SCHEDULED TIME"

ANALYSIS


COVID-19 mass vaccinations are showing signs of preventing illness and steep decline in cases and hospital admissions in countries which done vaccination. Kerala started its vaccination for health care workers from January 16, 2021. The COVID-19 Vaccines Operational Guidelines issued by the Ministry of Health and Family Welfare, Govt. of India, 28th December 2020 and all subsequent Guidelines issued by Ministry of Health and Family Welfare, Govt of India are followed at the sites and all vaccination lanes

Summary of COVID Vaccine Administered as on 15-10-2021 midnight





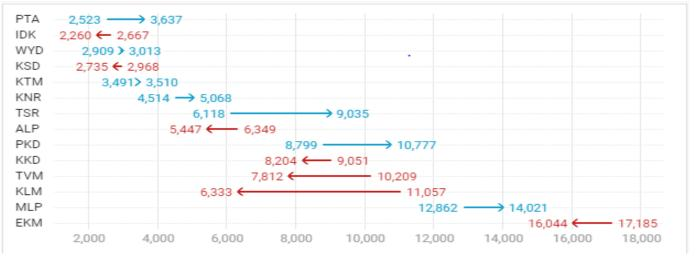
The Race Towards Full Vaccination - Weekly Trend 2Oct - 8 Oct



Average Doses Administered Per day per week (in 1000)



Trend in average per day vaccination for the last two weeks



Important Message to the Public

- a. Infection or infection rate is only a part and disease manifestation of disease is to be monitored
- b. Fatality among vaccinated people is very less. Disease severity among vaccinated people is less.
- c. People with comorbidity should be careful. Once detected covid positive they should get admitted and do not stay at home.
- *d.* Death among non-vaccinated people, especially people with comorbidity is because of late arrival in hospitals
- e. Diabetes and Hypertension together is the most common cause of patient death if they arrive late.
- *f.* Vaccinated people, only if symptomatic are advised to consult Doctor.
- g. Non Vaccinated people, if symptomatic, may do RTPCR test
- h. Antigen testing is only for emergency purpose
- *i.* Non vaccinated people with co-morbidities to do testing by RTPCR and consult doctor
- *j.* Repeat RTPCR is not needed among the people who are detected COVID positive in the previous 2 months
- k. All young person detected positive and at home isolation should do glucose test

		State Su	mmary till	16/10/2021	at 12 AM		
District		Target	First Dose	Percentage *	Second Dose	Percentage *	Total Doses Administered
Alappuzha		1704179	1505345	88%	750388	44%	2,255,733
Ernakulam		2954098	2919594	99%	1557318	53%	4,476,912
Idukki		869082	853835	98%	419579	48%	1,273,414
Kannur		1913861	1872369	98%	823286	43%	2,695,655
Kasaragod		992363	899430	91%	469608	47%	1,369,038
Kollam		2093511	1934743	92%	934545	45%	2,869,288
Kottayam		1665546	1465849	88%	720029	43%	2,185,878
Kozhikode		2499523	2314146	93%	1042175	42%	3,356,321
Malappuram		2988358	2785396	93%	992197	33%	3,777,593
Palakkad		2140261	1965882	92%	807486	38%	2,773,368
Pathanamthitt	a	1036488	1042272	100%	611405	58%	1,653,677
Thiruvanantha	apuram	2675400	2559426	96%	1407638	53%	3,967,064
Thrissur		2545664	2274267	89%	1106369	43%	3,380,636
Wayanad		659698	654661	99%	372443	56%	1,027,104
Grand Total		26738032	25047215	94%	12014466	45%	37,061,681
	*Revised target population(> 18 years) as per MOHFW is 2.67 crores *As per letter from Additional Secretary MOHFW- D O No 2317579/2021/Imm dated 15/09/2021						

TABLE1.TotalVaccinationdonein the State as on 15/10/2021 midnight

TABLE2.Covid-19 Vaccination Center Functional in the State as on 15/10/2021 midnight

DISTRICTS	Public	Private	Total
Alappuzha	58	7	65
Ernakulam	5	54	59
Idukki	10	7	17
Kannur	5	21	26
Kasaragod	3	7	10
Kollam	7	13	20
Kottayam	7	15	22
Kozhikode	10	31	41
Malappuram	14	8	22
Palakkad	0	17	17
Pathanamthitta	62	14	76
Thiruvananthapuram	122	26	148
Thrissur	17	27	44
Wayanad	0	2	2
GrandTotal	320	249	569

DISTRICT	1st DOSE	Percentage	2 _{ND} DOSE	Percentage Fully Vaccinated
Alappuzha	29005	100%	26409	91%
Ernakulam	85535	100%	72940	85%
Idukki	13547	100%	12610	93%
Kannur	40375	100%	36500	90%
Kasaragod	11608	100%	10488	90%
Kollam	36024	100%	32562	90%
Kottayam	38693	100%	34868	90%
Kozhikode	52722	100%	46053	87%
Malappuram	44815	100%	40324	90%
Palakkad	34667	100%	30704	89%
Pathanamthitta	29325	100%	24184	82%
Thiruvananthapuram	73398	100%	64146	87%
Thrissur	51904	100%	47690	92%
Wayanad	13973	100%	12996	93%
GrandTotal	555591	100%	492474	89%

TABLE3.Health Care Workers Coverage as on 15/10/2021 midnight

TABLE4. Frontline workers Coverage as on 15/10/2021 midnight

DISTRICT	1 sT DOSE	Percentage	2 nd DOSE	Percentage Fully Vaccinated
Alappuzha	39107	100%	35625	91%
Ernakulam	54910	100%	48535	88%
Idukki	22982	100%	20512	89%
Kannur	41368	100%	39196	95%
Kasaragod	24610	100%	21841	89%
Kollam	42208	100%	36986	88%
Kottayam	32125	100%	29540	92%
Kozhikode	55251	100%	50257	91%
Malappuram	53899	100%	49660	92%
Palakkad	48084	100%	43933	91%
Pathanamthitta	25240	100%	21646	86%
Thiruvananthapuram	72946	100%	64370	88%
Thrissur	41896	100%	39563	94%
Wayanad	17017	100%	15756	93%
GrandTotal	571643	100%	517420	91%

Age ap	propriate grou	ap (≥45 years) Co	overage as on 1	6/10/2021, 12 A	M
District	Target	1 st dose coverage	Percentage	2nd dose	Percentage Fully Vaccinated*
Alappuzha	960001	845145	88%	525256	55%
Ernakulam	1483234	1426672	96%	982726	66%
Idukki	431545	434685	100%	299139	69%
Kannur	965897	936721	97%	563852	58%
Kasaragod	435487	425331	98%	318765	73%
Kollam	1038759	1031625	99%	659426	63%
Kottayam	902961	813286	90%	492427	55%
Kozhikode	1185845	1149784	97%	698940	59%
Malappuram	1210980	1157182	96%	644237	53%
Palakkad	1051934	954230	91%	542741	52%
Pathanamthitta	575669	585375	100%	453260	77%
Thiruvananthapuram	1366301	1286591	94%	913070	67%
Thrissur	1271199	1215879	96%	751066	59%
Wayanad	298546	301950	100%	245060	81%
GrandTotal	13178358	12564456	95%	8089965	61%
*A mongthosewhotook 1 st	Ποεο				

TABLE5.Age-Appropriate Group (≥45 Years) Coverage as on 15/10/2021 midnight

*Amongthosewhotook1stDose

 TABLE6.Age-Appropriate Group (18-44Years) Coverage as on 15/10/2021 midnight

18-44 years Coverage as on 16/10/21 at 12 AM						
District	Target	First Dose				
		1st Dose Coverage	Percentage	2nd Dose Coverage	Percentage fully vaccinated*	
Alappuzha	744178	592088	80%	163098	22%	
Ernakulam	1470864	1352477	92%	453117	31%	
Idukki	437537	382621	87%	87318	20%	
Kannur	947964	853905	90%	183738	19%	
Kasaragod	556876	437881	79%	118514	21%	
Kollam	1054752	824886	78%	205571	19%	
Kottayam	762585	581745	76%	163194	21%	
Kozhikode	1313678	1056389	80%	246925	19%	
Malappuram	1777378	1529500	86%	257976	15%	
Palakkad	1088327	928901	85%	190108	17%	
Pathanamthitta	460819	402332	87%	112315	24%	
Thiruvananthapuram	1309099	1126491	86%	366052	28%	
Thrissur	1274465	964588	76%	268050	21%	
Wayanad	361152	321721	89%	98631	27%	
Grand Total	13559674	11355525	84%	2914607	21%	
*Among those who hav	e taken firs	t dose				

DISTRICT	1 st Dose	2 ^{ma} Dose	Total
Alappuzha	265	1651	1916
Ernakulam	1337	4500	5837
Idukki	134	1310	1444
Kannur	82	338	420
Kasaragod	78	306	384
Kollam	175	1305	1480
Kottayam	161	1139	1300
Kozhikode	449	1393	1842
Malappuram	1082	2111	3193
Palakkad	52	441	493
Pathanamthitta	276	1781	2057
Thiruvananthapuram	3807	15434	19241
Thrissur	498	3245	3743
Wayanad	6	29	35
GrandTotal	8402	34983	43385

TABLE7. Achievement for the day 15/10/2021 midnight

** Vaccine stock details couldn't be downloaded from e-VIN portal as the portal is down.

TABLE9.COVID Vaccination related sites

support@cowin.gov.in https://www.cowin.gov.in/home https://dashboard.kerala.gov.in/ https://dhs.kerala.gov.in/https:/ //arogyakeralam.gov.in/https:/ /sha.kerala.gov.in/

TABLE10.COVID Vaccination related Helpline numbers

National/State/District	Line1	Line2	Line3
National Helpline	1075	+91 1123978046	0120 4473222
Disha	1056	04712552056	
StateCallCenter	04712309251	04712309252	04712309255
Thiruvananthapuram	9188610100	1077	
Kollam	04742797609	8589015556	
Pathanamthitta	04682222515	04682228220	
Alappuzha	04772239999		
Kottayam	04812565200	04812304800	04812581900
Idukki	18004255640	04862232220	04862233118
Ernakulam	9072303861		
Thrissur	9400066921	9400066922	9400066923
Palakkad	04912505264	04912505189	8943341439
Malappuram	04832733253	04832737858	04832733252
Kozhikode	7594001442		
Wayanad	04936202343	04936202375	9072510900
Kannur	04972700194		
Kasargod	9061076590	9061079244	9061078026