

COVID-19 OUTBREAK CONTROL AND PREVENTION STATE CELL HEALTH & FAMILY WELFARE DEPARTMENT Govt of Kerala www.health.kerala.gov.in

www.dhs.kerala.gov.in

controlroomdhskerala@gmail.com

KeralaHEALTH-COVID-19 DAILY VACCINATION BULLETIN Date:27/10/2021

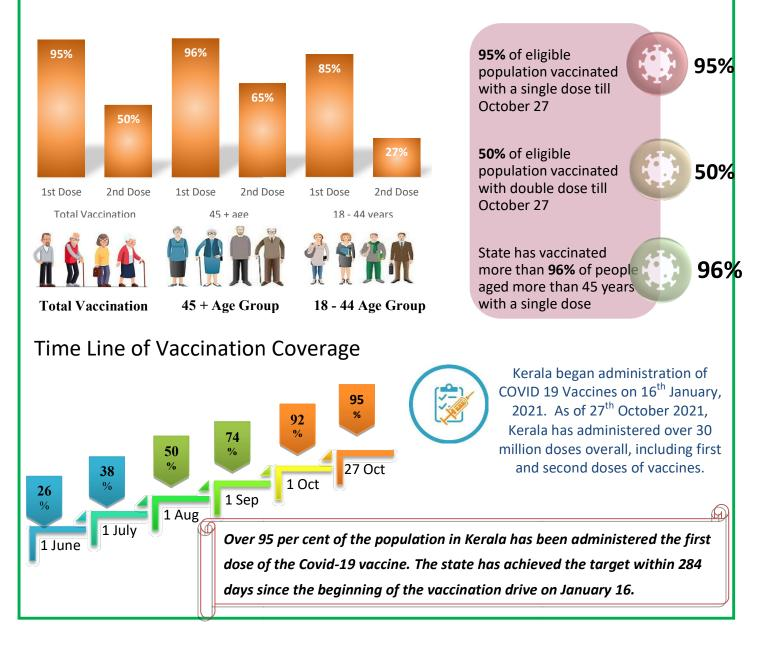
OUR HEALTH OUR RESPONSIBILTY VACCINE ADVISORY

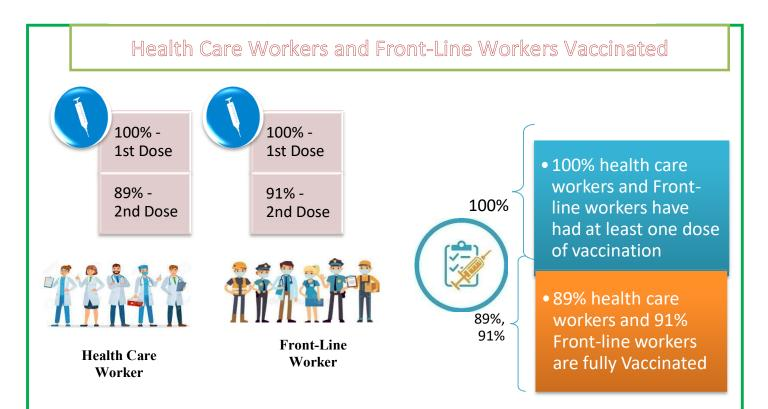
- People who are vaccinated with Covid Vaccine are reported to have reduced Covid related ICU admissions, serious disease and death.
- Early vaccination is useful to safeguard our life from this deadly disease.
- Vaccination sessions are planned as per the availability of vaccine. All are requested to cooperate.
- After receiving the first dose, second dose of Covishield vaccine is to be taken between 12–16 weeks and second dose of Covaxin between 4-6 weeks.
- Covid vaccination is currently available to all above the age of 18
- Vaccination is available free of cost in all Government covid vaccination centers, and at a nominal rate (as per the GoI order F.No.2079203/2021/Immunization) in selected private Hospitals.
- ENSURE ALL YOUR ELIGIBLE FAMILY MEMBERS ARE PROTECTED BY RECEIVING ANY OF THE AVAILABLE COVID VACCINE.
- * "BOTH COVAXIN AND COVISHIELD ARE EQUALLY EFFECTIVE AND SAFE"
- * "BE FULLY PROTECTED GET THE SECOND DOSE AT YOUR SCHEDULED TIME"

ANALYSIS

COVID-19 mass vaccinations are showing signs of preventing illness and steep decline in cases and hospital admissions in countries which done vaccination. Kerala started its vaccination for health care workers from January 16, 2021.The COVID-19 Vaccines Operational Guidelines issued by the Ministry of Health and Family Welfare, Govt. of India, 28th December 2020 and all subsequent Guidelines issued by Ministry of Health and Family Welfare, Govt of India are followed at the sites and all vaccination lanes

Summary of COVID Vaccine Administered as on 27-10-2021 midnight





Are You Vaccinated? You Still Need to Practice: SMS

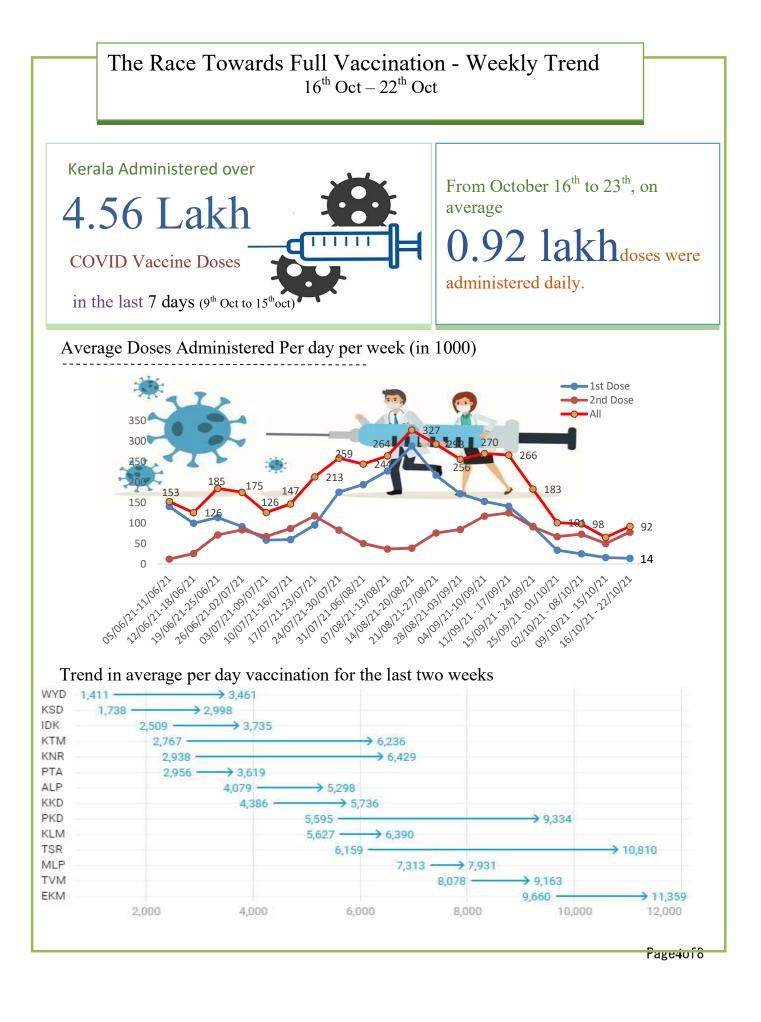
- Even after vaccination, follow COVID appropriate behavior
- Practice Social Distancing and greet without physical contact
- Always wear clean face mask
- Wash your hands thoroughly and frequently or use hand sanitizer
 Follow the current COVID 19 guidelines to prevent further spread



• Stay Safe. Stay Strong. Get Vaccinated

Even After Getting Vaccinated Keep Taking Precautions to Protect Your Self





Important Message to the Public

- a. Infection or infection rate is only a part and disease manifestation of disease is to be monitored
- b. Fatality among vaccinated people is very less. Disease severity among vaccinated people is less.
- c. People with comorbidity should be careful. Once detected covid positive they should get admitted and do not stay at home.
- *d.* Death among non-vaccinated people, especially people with comorbidity is because of late arrival in hospitals
- e. Diabetes and Hypertension together is the most common cause of patient death if they arrive late.
- f. Vaccinated people, only if symptomatic are advised to consult Doctor.
- g. Non Vaccinated people, if symptomatic, may do RTPCR test
- h. Antigen testing is only for emergency purpose
- *i.* Non vaccinated people with co-morbidities to do testing by RTPCR and consult doctor
- *j.* Repeat RTPCR is not needed among the people who are detected COVID positive in the previous 2 months
- k. All young person detected positive and at home isolation should do glucose test

	State Su	mmary till	28/10/2021	at 12 AM		
District	Target	First Dose	Percentage *	Second Dose	Percentage *	Total Doses Administered
Alappuzha	1704179	1515497	89%	831778	49%	23,47,275
Ernakulam	2954098	2946194	100%	1708171	58%	46,54,365
Idukki	869082	858094	99%	470669	54%	13,28,763
Kannur	1913861	1887035	99%	928021	48%	28,15,056
Kasaragod	992363	907656	91%	509395	51%	14,17,051
Kollam	2093511	1947322	93%	1015286	48%	29,62,608
Kottayam	1562022	1474511	94%	813496	52%	22,88,007
Kozhikode	2499523	2334874	93%	1120004	45%	34,54,878
Malappuram	2988358	2821405	94%	1074413	36%	38,95,818
Palakkad	2140261	1983289	93%	913762	43%	28,97,051
Pathanamthitta	1036488	1046758	101%	659592	64%	17,06,350
Thiruvananthapur	am 2675400	2573621	96%	1518063	57%	40,91,684
Thrissur	2545664	2291342	90%	1262400	50%	35,53,742
Wayanad	659698	658377	100%	421145	64%	10,79,522
Grand Total	26634508	25245975	95%	13246195	50%	3,84,92,170
*As	vised target popul per letter from Ac 9/2021					

TABLE1. Total Vaccination done in the State as on 27/10/2021 midnight

TABLE2.Covid-19 Vaccination Center Functional in the State as on 27/10/2021 midnight

DISTRICTS	Public	Private	Total
Alappuzha	79	8	87
Ernakulam	16	56	72
Idukki	22	8	30
Kannur	24	20	44
Kasaragod	47	5	52
Kollam	26	30	56
Kottayam	24	14	38
Kozhikode	97	31	128
Malappuram	35	12	47
Palakkad	61	16	77
Pathanamthitta	0	11	11
Thiruvananthapuram	16	23	39
Thrissur	32	30	62
Wayanad	53	5	58
GrandTotal	532	269	801

DISTRICT	1st	Percentage	2ND	Percentage
DISTRICT	DOSE	rercentage	DOSE	Fully
	DOSL		DOSL	Vaccinated
Alappuzha	29005	100%	26565	92%
Ernakulam	85536	100%	73646	86%
Idukki	13548	100%	12695	94%
Kannur	40375	100%	36708	91%
Kasaragod	11609	100%	10542	91%
Kollam	36025	100%	32810	91%
Kottayam	38693	100%	35175	91%
Kozhikode	52724	100%	46422	88%
Malappuram	44817	100%	40596	91%
Palakkad	34667	100%	30946	89%
Pathanamthitta	29326	100%	24387	83%
Thiruvananthapuram	73399	100%	64506	88%
Thrissur	51904	100%	48033	93%
Wayanad	13973	100%	13053	93%
GrandTotal	555601	100%	496084	89%

TABLE3. Health Care Workers Coverage as on 27/10/2021 midnight

TABLE4.Frontline workers Coverage as on 27/10/2021 midnight

DISTRICT	1 st DOSE	Percentage	2 nd DOSE	Percentage Fully Vaccinated
Alappuzha	39109	100%	35855	92%
Ernakulam	54910	100%	49033	89%
Idukki	22984	100%	20669	90%
Kannur	41369	100%	39358	95%
Kasaragod	24610	100%	22008	89%
Kollam	42208	100%	37341	88%
Kottayam	32125	100%	29823	93%
Kozhikode	55252	100%	50719	92%
Malappuram	53899	100%	50007	93%
Palakkad	48084	100%	44267	92%
Pathanamthitta	25240	100%	21852	87%
Thiruvananthapuram	72951	100%	65272	89%
Thrissur	41897	100%	39808	95%
Wayanad	17017	100%	15815	93%
GrandTotal	571655	100%	521827	91%

Age ap	Target	p (≥45years) Co I st dose coverage	Verage as on 28 Percentage	2nd dose	Percentage Fully Vaccinated*
Alappuzha	960001	848413	88%	561080	58%
Ernakulam	1483234	1432925	97%	1044784	70%
Idukki	431545	435733	101%	312679	72%
Kannur	965897	940193	97%	609968	63%
Kasaragod	435487	426413	98%	326072	75%
Kollam	1038759	1035026	100%	687825	66%
Kottayam	896478	815866	91%	527298	59%
Kozhikode	1185845	1154189	97%	733928	62%
Malappuram	1210980	1163364	96%	669550	55%
Palakkad	1051934	958034	91%	587335	56%
Pathanamthitta	575669	586595	102%	465498	81%
Thiruvananthapuram	1366301	1290373	94%	943771	69%
Thrissur	1271199	1220997	96%	813775	64%
Wayanad	298546	302438	101%	250482	84%
Grand Total	13171875	12610559	96%	8534045	65%

TABLE5.Age-Appropriate Group (≥45Years) Coverage as on 27/10/2021 midnight

*Among those who took 1st Dose TABLE6.Age-Appropriate Group (18-44Years) Coverage as on 27/10/2021 midnight

	18-44 years Coverage as on 28/10/2021 at 12 AM				
District	Target	First	t Dose		
		1st Dose	Percentage	2nd Dose	Percentage
		Coverage		Coverage	fully vaccinated*
Alappuzha	744178	598970	80%	208278	28%
Ernakulam	1470864	1372823	93%	540708	37%
Idukki	437537	385829	88%	124626	28%
Kannur	947964	865098	91%	241987	26%
Kasaragod	556876	445024	80%	150773	27%
Kollam	1054752	834063	79%	257310	24%
Kottayam	665544	587827	88%	221200	33%
Kozhikode	1313678	1072709	82%	288935	22%
Malappuram	1777378	1559325	88%	314260	18%
Palakkad	1088327	942504	87%	251214	23%
Pathanamthitta	460819	405597	88%	147855	32%
Thiruvananthapuram	1309099	1136898	87%	444514	34%
Thrissur	1274465	976544	77%	360784	28%
Wayanad	361152	324949	90%	141795	39%
Grand Total	13462633	11508160	85%	3694239	27%
*Among those who hav	e taken firs	t dose			

DISTRICT	1 [°] Dose	2 ^m Dose	Total
Alappuzha	494	4048	4542
Ernakulam	633	3621	4254
Idukki	242	2433	2675
Kannur	389	3207	3596
Kasaragod	763	3581	4344
Kollam	403	3041	3444
Kottayam	386	4073	4459
Kozhikode	1400	6213	7613
Malappuram	1869	5205	7074
Palakkad	393	2211	2604
Pathanamthitta	44	426	470
Thiruvananthapuram	431	4100	4531
Thrissur	811	7587	8398
Wayanad	334	4855	5189
GrandTotal	8592	54601	63193

TABLE7.Achievement for the day 27/10/2021 midnight

** Vaccine stock details couldn't be downloaded from e-VIN portal as the portal is down.

TABLE9.COVIDVaccinationrelatedsites

${\it TABLE10.COVIDV} accination related {\it Helplinenumbers}$

National/State/District	Line1	Line2	Line3
National Helpline	1075	+91 1123978046	0120 4473222
Disha	1056	04712552056	
StateCallCenter	04712309251	04712309252	04712309255
Thiruvananthapuram	9188610100	1077	
Kollam	04742797609	8589015556	
Pathanamthitta	04682222515	04682228220	
Alappuzha	04772239999		
Kottayam	04812565200	04812304800	04812581900
Idukki	18004255640	04862232220	04862233118
Ernakulam	9072303861		
Thrissur	9400066921	9400066922	9400066923
Palakkad	04912505264	04912505189	8943341439
Malappuram	04832733253	04832737858	04832733252
Kozhikode	7594001442		
Wayanad	04936202343	04936202375	9072510900
Kannur	04972700194		
Kasargod	9061076590	9061079244	9061078026