

COVID-19 OUTBREAK CONTROL AND PREVENTION STATE CELL HEALTH&FAMILY WELFARE DEPARTMENT Govt of Kerala

www.health.kerala.gov.in

www.dhs.kerala.gov.in

controlroomdhskerala@gmail.com

KeralaHEALTH-COVID-19 DAILY VACCINATION BULLETIN Date: 30/01/2022

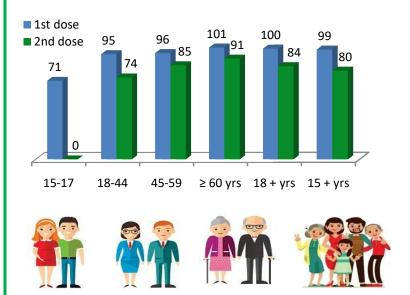
OUR HEALTH OUR RESPONSIBILTY VACCINE ADVISORY

- People who are vaccinated with Covid Vaccine are reported to have reduced Covid related ICU admissions, serious disease and death.
- · Early vaccination is useful to safeguard our life from this deadly disease.
- Vaccination sessions are planned as per the availability of vaccine. All are requested to cooperate.
- After receiving the first dose, second dose of Covishield vaccine is be taken between 12–16weeks and second dose of Covaxin between 4-6weeks.
- · Covid vaccination is currently available to all above the age of 18.
- Vaccination is available free of cost in all Government covid vaccination centers, and at a nominal rate (as per the GoI order F.No.2079203/2021/Immunization) in selected private Hospitals.
- ENSURE ALL YOUR ELIGIBLE FAMILY MEMBERS ARE PROTECTED BY RECEIVING ANY OF THE AVAILABLE COVID VACCINE.
- "BOTH COVAXIN AND COVISHIELD ARE EQUALLY EFFECTIVE AND SAFE"
- "BE FULLY PROTECTED GET THE SECOND DOSE AT YOUR SCHEDULED TIME"

ANALYSIS

COVID-19 mass vaccinations are showing signs of preventing illness and steep decline in cases and hospital admissions in countries which done vaccination. Kerala started its vaccination for health care workers from January 16, 2021. The COVID-19 Vaccines Operational Guidelines issued by the Ministry of Health and Family Welfare, Govt. of India, 28th December 2020 and all subsequent Guidelines issued by Ministry of Health and Family Welfare, Govt of India are followed at the sites and all vaccination lanes

Summary of COVID Vaccine Administered as on 30-01-2022 midnight



99% of eligible population vaccinated with a single dose till January 30
80% of eligible population vaccinated with double dose till January 30
State has vaccinated

State has vaccinated about **71%** of children aged 15 - 17 years with a single dose

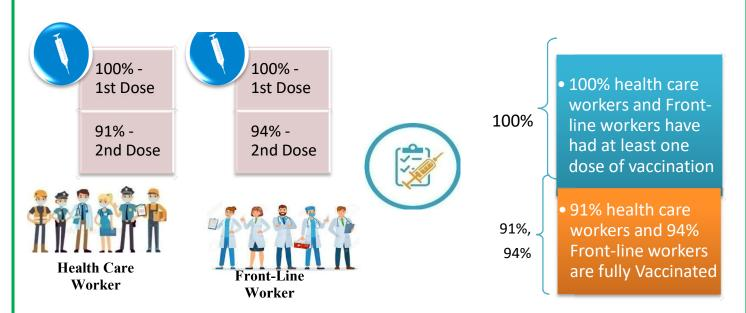
Time Line of Vaccination Coverage



Kerala began administration of COVID 19 Vaccines on 16th January, 2021. As of 30th January 2022, Kerala has administered over 50 million doses overall, including first and second doses of vaccines.

Over 99 per cent of the eligible population (15 + years) in Kerala has been administered the first dose of the Covid-19 vaccine. The state has achieved the target within 380 days since the beginning of the vaccination drive on January 16, 2021

Health Care Workers & Front-line Workers Vaccinated



Are You Vaccinated? You Still Need to Practice: SMS

- Even after vaccination, follow COVID appropriate behavior
- Practice Social Distancing and greet without physical contact
- Always wear clean face mask
- Wash your hands thoroughly and frequently or use hand sanitizer
- Follow the current COVID 19 guidelines to prevent further spread
- Stay Safe. Stay Strong. Get Vaccinated



Even After Getting Vaccinated Keep Taking Precautions to Protect Your Self



The Race Towards Full Vaccination - Weekly Trend 22ndJan, 2022 - 28thJan, 2022

Kerala Administered over

3.17 Lakh



From 22nd Jan, 2022 to 28thJan, 2022 on average

0.451akh doses were administered daily.

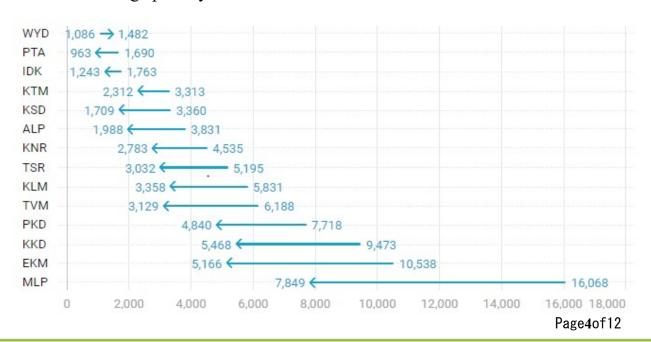
COVID Vaccine Doses

in the last 7 days (22ndJan, 2022 to 28thJan)

Average Doses Administered Per day per week (in 1000)



Trend in average per day vaccination for the last two weeks



Race Against Time – Vaccination Quarterly Status

(Q1:16th Jan-Mar, Q2: Apr-June, Q3: July-Sep, Q4: Oct - Dec)

Daily Average Dozes Administered per Quarter

In the first Quarter, only 42201 first dozes and 5324 second dozes were administered daily on average. During the second, third and fourth quarters, the daily vaccination of the first and second doses increased significantly.

Q1:16th Jan – Mar

Q2: Apr - June

Q3: July – Sep

O4: Oct - Dec

Q1 st -42201 2nd -5324

Q2

1st - **84369** 2nd -**31373** **Q**3

- 1st 150575
- 2nd 83578



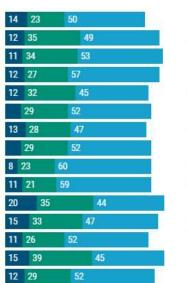
1st - **16724** 2nd - **83578**

Vaccination Achievement per Quarter

In the third quarter of the immunization drive, 52% of the eligible population (18 + age) in Kerala were given the first dose and 29% the second dose.



First Dose

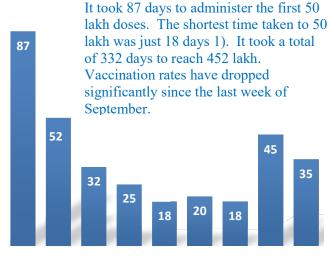


Second Dose



Dose Progression

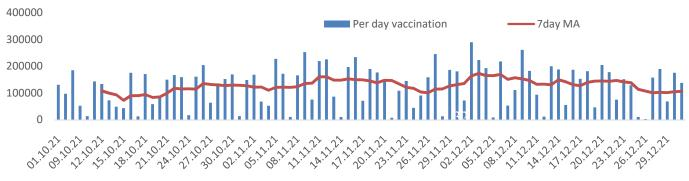
The chart shows the days taken for total COVID-19 Vaccination doses(both first and second) in Kerala to cross every 50 lakh dose mark



16 Jan- 14 Apr - 5 Jun - 7 July - 1 aug - 19 aug - 8 sep - 26 sep - 10nov - 13 Apr 4 Jun 6 July 3t july 18 aug 7 sep 25 sep 9 nov 14dec

Vaccine Administered per Day and 7 days Moving Average in Last Quarter (Oct -Dec)

The seven-day moving average of daily doses in the last quarter showed a peak on December 2nd and continued to fluctuate thereafter



Important Message to the Public

- a. Infection or infection rate is only a part and disease manifestation of disease is to be monitored
- b. Fatality among vaccinated people is very less. Disease severity among vaccinated people is less.
- c. People with comorbidity should be careful. Once detected covid positive they should get admitted and do not stay at home.
- d. Death among non-vaccinated people, especially people with comorbidity is because of late arrival in hospitals
- e. Diabetes and Hypertension together is the most common cause of patient death if they arrive late.
- f. Vaccinated people, only if symptomatic are advised to consult Doctor.
- g. Non Vaccinated people, if symptomatic, may do RTPCR test
- h. Antigen testing is only for emergency purpose
- Non vaccinated people with co-morbidities to do testing by RTPCR and consult doctor
- j. Repeat RTPCR is not needed among the people who are detected COVID positive in the previous 2 months
- k. All young person detected positive and at home isolation should do glucose test

TABLE1. Total Vaccination done in the State as on 30/01/2022 midnight

State Summ	arv-Total d	oses admini	stered till	31/1/2022	at	12 AM		
District	Target	First Dose	Percent age	Second Dose	Percen tage*	Precaution Dose	Perce ntage	Total doses administered
Alappuzha	1785011	1670443	94%	1448803	81%	41633	48%	3,160,879
Ernakulam	3126405	3190527	102%	2566823	82%	60150	39%	5,817,500
Idukki	920421	925936	101%	731000	79%	12195	32%	1,669,131
Kannur	2011583	2086627	104%	1714525	85%	38714	39%	3,839,866
Kasaragod	1052859	1007622	96%	791513	75%	17374	36%	1,816,509
Kollam	2198745	2146372	98%	1739448	79%	38034	40%	3,923,854
Kottayam	1647422	1609086	98%	1332947	81%	40788	48%	2,982,821
Kozhikode	2642551	2586426	98%	2019730	76%	34631	31%	4,640,787
Malappuram	3229570	3245009	100%	2372244	73%	28872	38%	5,646,125
Palakkad	2273003	2243847	99%	1778736	78%	38240	39%	4,060,823
Pathanamthitta	1085342	1123162	103%	906654	84%	41371	45%	2,071,187
Thiruvananthapuram	2820638	2782398	99%	2281884	81%	63185	39%	5,127,467
Thrissur	2669204	2545064	95%	2191803	82%	60363	54%	4,797,230
Wayanad	688943	719889	104%	590339	86%	16999	35%	1,327,227
Grand Total	28,151,697	27,882,408	99%	22,466,449	80%	532,549	41%	50,881,406

TABLE2.Covid-19 Vaccination Center Functional in the State as on 30/01/2022 midnight

DISTRICTS	15+	18+	Total
Alappuzha	0	2	2
Ernakulam	2	22	24
Idukki	0	2	2
Kannur	0	7	7
Kasaragod	0	0	0
Kollam	1	3	4
Kottayam	0	1	1
Kozhikode	0	11	11
Malappuram	1	6	7
Palakkad	0	6	6
Pathanamthitta	5	6	11
Thiruvananthapuram	4	16	20
Thrissur	2	16	18
Wayanad	0	1	1
GrandTotal	15	99	114

TABLE3. Health Care Workers Coverage as on 30/01/2022 midnight

DISTRICT	1st DOSE	2nd Dose	% fully vaccinated	Precaution dose	Precaution dose (%) *
Alappuzha	29014	27151	94%	10067	51%
Ernakulam	85558	75454	88%	21196	36%
Idukki	13551	12965	96%	4229	45%
Kannur	40380	37392	93%	14101	49%
Kasaragod	11610	10778	93%	3612	46%
Kollam	36029	33649	93%	10927	46%
Kottayam	38705	36176	93%	12709	48%
Kozhikode	52732	47810	91%	12206	36%
Malappuram	44829	41857	93%	12680	50%
Palakkad	34671	31892	92%	11599	48%
Pathanamthitta	29332	24992	85%	8996	46%
Thiruvananthapuram	73416	66154	90%	19532	40%
Thrissur	51909	49068	95%	20677	55%
Wayanad	13977	13266	95%	5239	50%
Grand Total	555713	508604	92%	167770	45%

¹st Dose coverage for HCW is 100%

TABLE4.Frontline workers Coverage as on 30/01/2022 midnight

DISTRICT	1st dose	2nd Dose	% fully vaccinated	Precaution dose	Precaution dose(%) *
Alappuzha	39123	36661	94%	9015	36%
Ernakulam	54926	50201	91%	10552	30%
Idukki	22991	21277	93%	3590	25%
Kannur	41375	39891	96%	7131	26%
Kasaragod	24614	22388	91%	4209	27%
Kollam	42227	38677	92%	6426	28%
Kottayam	32138	30520	95%	8142	37%
Kozhikode	55262	52444	95%	5192	16%
Malappuram	53911	51139	95%	7470	24%
Palakkad	48093	45404	94%	9958	31%
Pathanamthitta	25247	22458	89%	4786	29%
Thiruvananthapuram	72974	67337	92%	12150	33%
Thrissur	41903	40678	97%	12780	48%
Wayanad	17018	16071	94%	2917	24%
GrandTotal	571802	535146	94%	104318	30%

^{*}Proportion of beneficiaries who are eligible (completed 9 months after 2nd dose)

TABLE5.Age-Appropriate Group (45-59 Years) Coverage as on 30/01/2022 midnight

Table 5: Age appropriate group (45-59 years) coverage								
45-59 years Coverage as on 31/01/2022 at 12 AM								
District	Target	1st Dose Coverage	Percentage	2nd Dose Coverage	Percentage fully vaccinated			
Alappuzha	535436	438114	82%	407401	76%			
Ernakulam	809349	782006	97%	688716	85%			
Idukki	237564	246635	104%	216025	91%			
Kannur	527295	514761	98%	468483	89%			
Kasaragod	253027	251633	99%	220958	87%			
Kollam	541201	558763	103%	491493	91%			
Kottayam	478470	413342	86%	366408	77%			
Kozhikode	658949	653133	99%	567159	86%			
Malappuram	733338	720638	98%	605660	83%			
Palakkad	614226	545796	89%	484635	79%			
Pathanamthitta	264372	281310	106%	248863	94%			
Thiruvananthapuram	735836	679991	92%	601453	82%			
Thrissur	689418	662679	96%	609388	88%			
Wayanad	170537	177003	104%	163099	96%			
Grand Total	7249018	6,925,804	96%	6,139,741	85%			

TABLE6.Age-Appropriate Group (≥ 60 Years) Coverage as on 30/01/2022 midnight

Table 6: Age appropriate group (≥ 60 years) coverage							
≥ 60 years Coverage as on 31/01/2022 at 12 AM							
District	Target	1st Dose Coverage	Percentage	2nd Dose Coverage	Percentage fully vaccinated	Precaution dose	%
Alappuzha	424565	428195	101%	394678	93%	22551	55%
Ernakulam	673885	675098	100%	613342	91%	28402	47%
Idukki	193981	194268	100%	170953	88%	4376	29%
Kannur	438602	443810	101%	406687	93%	17482	41%
Kasaragod	182460	181438	99%	158709	87%	9553	40%
Kollam	497558	498652	100%	448052	90%	20681	42%
Kottayam	418008	418901	100%	378352	91%	19937	56%
Kozhikode	526896	528054	100%	471970	90%	17233	36%
Malappuram	477642	487055	102%	425652	89%	8722	44%
Palakkad	437708	438858	100%	394603	90%	16683	40%
Pathanamthitta	311297	311691	100%	277874	89%	27589	49%
Thiruvananthapuram	630465	631686	100%	562449	89%	31503	42%
Thrissur	581781	587065	101%	549569	94%	26906	56%
Wayanad	128009	128176	100%	113525	89%	8843	33%
Grand Total	5922857	5,952,947	101%	5,366,415	91%	260,461	45%

TABLE6.Age-Appropriate Group (18-44Years) Coverage as on 30/01/2022 midnight

18-44 years Coverage as on 30/01/2022 at 12 AM							
District	Target		t Dose				
		1st Dose Coverage	Percentage	2nd Dose Coverage	Percentage fully vaccinated*		
Alappuzha	744178	664862	89%	582912	78%		
Ernakulam	1470864	1496553	102%	1139110	77%		
Idukki	437537	416322	95%	309780	71%		
Kannur	947964	956113	101%	762072	80%		
Kasaragod	556876	495500	89%	378680	68%		
Kollam	1054752	924906	88%	727577	69%		
Kottayam	665544	649712	98%	521491	78%		
Kozhikode	1313678	1205246	92%	880347	67%		
Malappuram	1777378	1801774	101%	1247936	70%		
Palakkad	1088327	1074134	99%	822202	76%		
Pathanamthitta	460819	440201	96%	332467	72%		
Thiruvananthapuram	1309099	1236741	94%	984491	75%		
Thrissur	1274465	1090355	86%	943100	74%		
Wayanad	361152	352243	98%	284378	79%		
Grand Total	13462633	12,804,662	95%	9,916,543	74%		
*Among those who have taken first dose							

TABLE 7. Age-Appropriate Group (15-17 Years) Coverage as on 30/01/2022 midnight

Table 6: Age appropriate group (15-17 years) coverage							
15-17 year	31/01/2022	at 12 AM					
District	Target	1st Dose Coverage	Percentage				
Alappuzha	80832	71135	88%				
Ernakulam	172307	96386	56%				
Idukki	51339	32169	63%				
Kannur	97722	90188	92%				
Kasaragod	60496	42827	71%				
Kollam	105234	85795	82%				
Kottayam	85400	56288	66%				
Kozhikode	143028	91999	64%				
Malappuram	241212	136802	57%				
Palakkad	132742	102295	77%				
Pathanamthitta	48854	35381	72%				
Thiruvananthapuram	145238	87590	60%				
Thrissur	123540	111153	90%				
Wayanad	29245	31472	108%				
Grand Total	1,517,189	1,071,480	71%				

TABLE 8.State Summary (18+) as on 30/01/2022 midnight

State Sur	mmary (18+)	31-01-2022			at 12 AM		
District	Target	First Dose	Percenta ge	Second Dose	Percentag e*	Precaution Dose	Percentage
Alappuzha	1704179	1599308	94%	1448803	85%	41633	48%
Ernakulam	2954098	3094141	105%	2566823	87%	60150	39%
Idukki	869082	893767	103%	731000	84%	12195	32%
Kannur	1913861	1996439	104%	1714525	90%	38714	39%
Kasaragod	992363	964795	97%	791513	80%	17374	36%
Kollam	2093511	2060577	98%	1739448	83%	38034	40%
Kottayam	1562022	1552798	99%	1332947	85%	40788	48%
Kozhikode	2499523	2494427	100%	2019730	81%	34631	31%
Malappuram	2988358	3108207	104%	2372244	79%	28872	38%
Palakkad	2140261	2141552	100%	1778736	83%	38240	39%
Pathanamthitta	1036488	1087781	105%	906654	87%	41371	45%
Thiruvananthapuram	2675400	2694808	101%	2281884	85%	63185	39%
Thrissur	2545664	2433911	96%	2191803	86%	60363	54%
Wayanad	659698	688417	104%	590339	89%	16999	35%
Grand Total	2,67,09,000	26,810,928	100%	22,466,449	84%	532,549	41%

^{*}Revised target population(> 18 years) as per MOHFW is 2.67 crores *As per letter from Additional Secretary MOHFW- D O No 2317579/2021/Imm dated 15/09/2021

TABLE 9. Achievement for the day 30/01/2022 midnight

Daily achievement 31-01-2022						
District	First Dose	Second Dose	Precaution dose	Total Doses Administered		
Alappuzha	1	9	19	29		
Ernakulam	151	487	167	805		
Idukki	6	53	10	69		
Kannur	3	10	11	24		
Kasaragod	37	53	53	143		
Kollam	5	7	16	28		
Kottayam	1	10	10	21		
Kozhikode	10	16	70	96		
Malappuram	181	125	45	351		
Palakkad	5	16	18	39		
Pathanamthitta	0	3	8	11		
Thiruvananthapuram	17	50	172	239		
Thrissur	6	27	68	101		
Wayanad	0	0	0	0		
Grand Total	423	866	667	1956		

^{**} Vaccine stock details couldn't be downloaded from e-VIN portal as the portal is down.

TABLE9.COVID Vaccination related sites

support@cowin.gov.inv

https://www.cowin.gov.in/home

https://dashboard.kerala.gov.in/

https://dhs.kerala.gov.in/https:

//arogyakeralam.gov.in/https:/

/sha.kerala.gov.in/

TABLE10.COVID Vaccination related Helpline numbers

National/State/District	Line1	Line2	Line3
National Helpline	1075	+91 1123978046	0120 4473222
Disha	1056	04712552056	
StateCallCenter	04712309251	04712309252	04712309255
Thiruvananthapuram	9188610100	1077	
Kollam	04742797609	8589015556	
Pathanamthitta	04682222515	04682228220	
Alappuzha	04772239999		
Kottayam	04812565200	04812304800	04812581900
Idukki	18004255640	04862232220	04862233118
Ernakulam	9072303861		
Thrissur	9400066921	9400066922	9400066923
Palakkad	04912505264	04912505189	8943341439
Malappuram	04832733253	04832737858	04832733252
Kozhikode	7594001442		
Wayanad	04936202343	04936202375	9072510900
Kannur	04972700194		
Kasargod	9061076590	9061079244	9061078026