

COVID-19 OUTBREAK CONTROL AND PREVENTION STATE CELL HEALTH & FAMILY WELFARE DEPARTMENT Govt of Kerala

www.health.kerala.gov.in

www.dhs.kerala.gov.in

controlroomdhskerala@gmail.com

KeralaHEALTH-COVID-19 DAILY VACCINATION BULLETIN Date: 08/03/2022

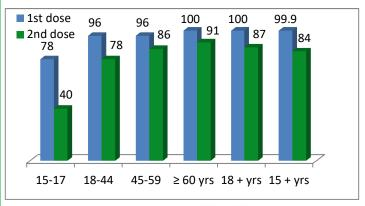
OUR HEALTH OUR RESPONSIBILTY VACCINE ADVISORY

- People who are vaccinated with Covid Vaccine are reported to have reduced Covid related ICU admissions, serious disease and death.
- Early vaccination is useful to safeguard our life from this deadly disease.
- · Vaccination sessions are planned as per the availability of vaccine. All are requested to cooperate.
- After receiving the first dose, second dose of Covishield vaccine isbetakenbetween12–16weeks and seconddoseofCovaxinbetween4-6weeks.
- · Covid vaccination is currently available to all above the age of 18
- Vaccination is available free of cost in all Government covid vaccination centers, and at a nominal rate (as per the GoI order F.No.2079203/2021/Immunization) in selected private Hospitals.
- ENSURE ALL YOUR ELIGIBLE FAMILY MEMBERS ARE PROTECTED BY RECEIVING ANY OF THE AVAILABLE COVID VACCINE.
- "BOTH COVAXIN AND COVISHIELD ARE EQUALLY EFFECTIVE AND SAFE"
- "BE FULLY PROTECTED GET THE SECOND DOSE AT YOUR SCHEDULED TIME"

ANALYSIS

COVID-19 mass vaccinations are showing signs of preventing illness and steep decline in cases and hospital admissions in countries which done vaccination. Kerala started its vaccination for health care workers from January 16, 2021.The COVID-19 Vaccines Operational Guidelines issued by the Ministry of Health and Family Welfare, Govt. of India, 28th December 2020 and all subsequent Guidelines issued by Ministry of Health and Family Welfare, Govt of India are followed at the sites and all vaccination lanes

Summary of COVID Vaccine Administered as on 08-03-2022 midnight





1 Oct







99.8% of eligible population vaccinated with a single dose till March 08

84% of eligible population vaccinated with double dose till March 08

State has vaccinated aged 15 - 17 years with a single dose

99.9% 84% 78% about 78% of children

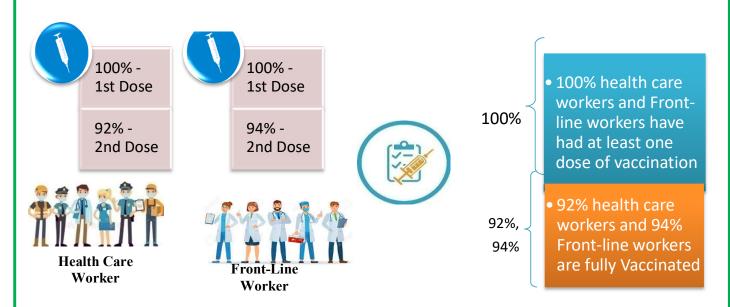
Time Line of Vaccination Coverage



began administration COVID 19 Vaccines on 16th January, 2021. As of 08th March 2022, Kerala has administered over 52 million doses overall, including first and second doses of vaccines.

Over 99.9 per cent of the eligible population (15 + years) in Kerala has been administered the first dose of the Covid-19 vaccine. The state has achieved the target within 426 days since the beginning of the vaccination drive on January 16, 2021

Health Care Workers & Front-line Workers Vaccinated



Are You Vaccinated? You Still Need to Practice: SMS

- Even after vaccination, follow COVID appropriate behavior
- Practice Social Distancing and greet without physical contact
- Always wear clean face mask
- Wash your hands thoroughly and frequently or use hand sanitizer
- Follow the current COVID 19 guidelines to prevent further spread
- Stay Safe. Stay Strong. Get Vaccinated



Even After Getting Vaccinated Keep Taking Precautions to Protect Your Self



The Race Towards Full Vaccination - Weekly Trend 26thFeb-4thMar, 2022

Kerala Administered over

1.29 Lakh

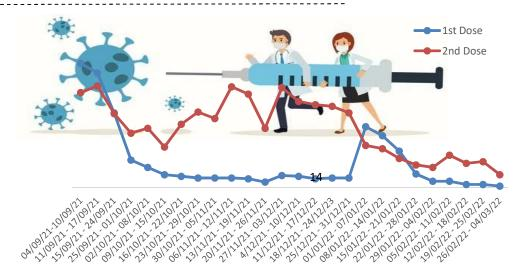
COVID Vaccine Doses

in the last 7 days (26th Feb to 4th Mar)

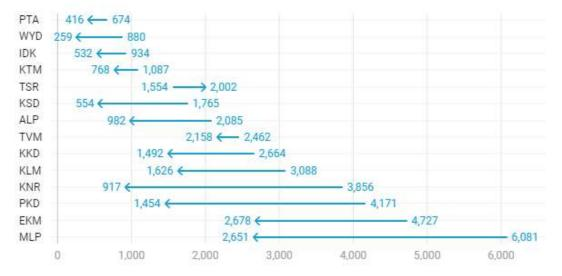
From 26thFeb to 4th Mar, 2022 on average

0.18 lakh doses were administered daily.

A verage Doses Administered Per day per week (in 1000)



Trend in average per day vaccination for the last two weeks



Page4of12

Race Against Time – Vaccination Quarterly Status

(Q1:16th Jan-Mar, Q2: Apr-June, Q3: July-Sep, Q4: Oct - Dec)

Daily Average Doses Administered per Quarter

In the first Quarter, only 42201 first dozes and 5324 second dozes were administered daily on average. During the second, third and fourth quarters, the daily vaccination of the first and second doses increased significantly.

Q1: 16th Jan – Mar

Q2: Apr - June

Q3: July – Sep

Q4: Oct - Dec

Q1 lst -42201 2nd -5324 Q2

1st - **84369** 2nd -**31373** • 1st - 150575

• 2nd - 83578

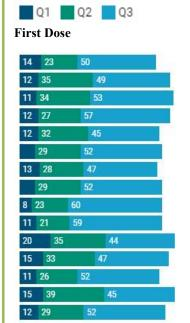
1st - 16724 2nd - 83578

Vaccination Achievement per Quarter

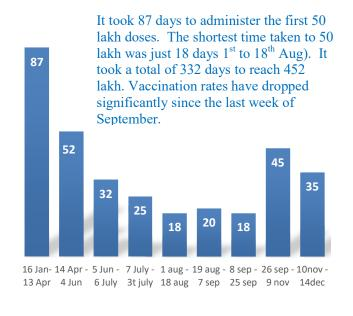
In the third quarter of the immunization drive, 52% of the eligible population (18 + age) in Kerala were given the first dose and 29% the second dose.

Dose Progression

The chart shows the days taken for total COVID-19 Vaccination doses (both first and second) in Kerala to cross every 50 lakh dose mark

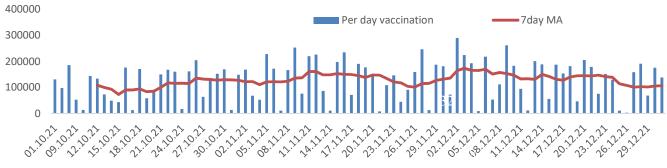






Vaccine Administered per Day and 7 days Moving Average in Last Quarter (Oct -Dec)

The seven-day moving average of daily doses in the last quarter showed a peak on December 2nd and continued to fluctuate thereafter



Important Message to the Public

- a. Infection or infection rate is only a part and disease manifestation of disease is to be monitored
- b. Fatality among vaccinated people is very less. Disease severity among vaccinated people is less.
- c. People with comorbidity should be careful. Once detected covid positive they should get admitted and do not stay at home.
- d. Death among non-vaccinated people, especially people with comorbidity is because of late arrival in hospitals
- e. Diabetes and Hypertension together is the most common cause of patient death if they arrive late.
- f. Vaccinated people, only if symptomatic are advised to consult Doctor.
- g. Non Vaccinated people, if symptomatic, may do RTPCR test
- h. Antigen testing is only for emergency purpose
- Non vaccinated people with co-morbidities to do testing by RTPCR and consult doctor
- j. Repeat RTPCR is not needed among the people who are detected COVID positive in the previous 2 months
- k. All young person detected positive and at home isolation should do glucose test

TABLE1. Total Vaccination done in the State as on 08/03/2022 midnight

State Summary (15+ years)-Total doses administered till 09/3/2022 at 12 AM

District	Target	First Dose	Percent age	Second Dose	Percen tage*	Precaution Dose	Perce ntage	Total doses administered
Alappuzha	1785011	1678472	94%	1543428	86%	77387	57%	32,99,287
Ernakulam	3126405	3213717	103%	2701265	86%	102355	47%	60,17,337
Idukki	920421	930677	101%	771670	84%	21179	35%	17,23,526
Kannur	2011583	2101062	104%	1826022	91%	71979	50%	39,99,063
Kasaragod	1052859	1017149	97%	837222	80%	32914	42%	18,87,285
Kollam	2198745	2159834	98%	1842672	84%	77229	48%	40,79,735
Kottayam	1647422	1619996	98%	1407536	85%	62674	51%	30,90,206
Kozhikode	2642551	2609661	99%	2126835	80%	62466	37%	47,98,962
Malappuram	3229570	3305342	102%	2531573	78%	52737	41%	58,89,652
Palakkad	2273003	2263023	100%	1907988	84%	73195	53%	42,44,206
Pathanamthitta	1085342	1128275	104%	948282	87%	70322	54%	21,46,879
Thiruvananthapuram	2820638	2800205	99%	2391081	85%	119735	49%	53,11,021
Thrissur	2669204	2559122	96%	2329807	87%	93524	58%	49,82,453
Wayanad	688943	723921	105%	620890	90%	28110	38%	13,72,921
Grand Total	28,151,697	2,81,10,456	99.9%	2,37,86,271	84%	9,45,806	48%	5,28,42,533

TABLE2.Covid-19Vaccination Center Functional in the State as on 08/03/2022 midnight

DISTRICTS	15+	18+	Total
Alappuzha	9	89	98
Ernakulam	3	151	154
Idukki	14	13	27
Kannur	26	28	54
Kasaragod	43	20	63
Kollam	16	39	55
Kottayam	11	65	76
Kozhikode	90	17	107
Malappuram	37	58	95
Palakkad	32	28	60
Pathanamthitta	20	31	51
Thiruvananthapuram	2	126	128
Thrissur	83	136	219
Wayanad	18	52	70
GrandTotal	404	853	1257

TABLE3. Health Care Workers Coverage as on 08/03/2022 midnight

DISTRICT	1st DOSE	2nd Dose	% fully vaccinated	Precaution dose	Precaution dose (%) *
Alappuzha	29019	27195	94%	12033	56%
Ernakulam	85565	75695	88%	28066	45%
Idukki	13552	12985	96%	4941	48%
Kannur	40387	37470	93%	16400	54%
Kasaragod	11610	10798	93%	4341	50%
Kollam	36033	33773	94%	13289	51%
Kottayam	38706	36246	94%	14778	52%
Kozhikode	52733	47890	91%	15579	42%
Malappuram	44832	41934	94%	15223	52%
Palakkad	34673	31979	92%	13957	54%
Pathanamthitta	29334	25042	85%	10353	51%
Thiruvananthapuram	73421	66284	90%	23433	45%
Thrissur	51909	49132	95%	23611	59%
Wayanad	13977	13275	95%	5910	52%
Grand Total	555751	509698	92%	201914	50%

¹st Dose coverage for HCW is 100%

TABLE4.Frontline workers Coverage as on 08/03/2022 midnight

	1st dose	2nd Dose	% fully vaccinated	Precaution dose	Precaution dose(%) *
Alappuzha	39125	36715	94%	11488	40%
Ernakulam	54931	50292	92%	15960	41%
Idukki	22992	21314	93%	4612	29%
Kannur	41380	39936	97%	10487	34%
Kasaragod	24615	22443	91%	5600	31%
Kollam	42235	38776	92%	8745	32%
Kottayam	32139	30573	95%	9616	39%
Kozhikode	55272	52509	95%	7404	19%
Malappuram	53913	51225	95%	10806	29%
Palakkad	48096	45492	95%	13677	38%
Pathanamthitta	25249	22506	89%	5929	33%
Thiruvananthapuram	72993	67519	93%	17339	39%
Thrissur	41904	40708	97%	15306	50%
Wayanad	17020	16082	94%	3655	28%
GrandTotal	571864	536090	94%	140624	35%

^{*}Proportion of beneficiaries who are eligible (completed 9 months after 2nd dose)

TABLE5.Age-Appropriate Group (45-59 Years) Coverage as on 08/03/2022 midnight

Table 5: Age appropriate group (45-59 years) coverage								
45-	at 12 AM							
District	Target	1st Dose Coverage	Percentage	2nd Dose Coverage	Percentage fully vaccinated			
Alappuzha	535436	438621	82%	412566	77%			
Ernakulam	809349	783072	97%	697871	86%			
Idukki	237564	246853	104%	217924	92%			
Kannur	527295	515436	98%	475891	90%			
Kasaragod	253027	252019	100%	222818	88%			
Kollam	541201	559624	103%	498112	92%			
Kottayam	478470	413857	86%	371335	78%			
Kozhikode	658949	654126	99%	575991	87%			
Malappuram	733338	722287	98%	620809	85%			
Palakkad	614226	546797	89%	494027	80%			
Pathanamthitta	264372	281591	107%	250470	95%			
Thiruvananthapuram	735836	681028	93%	609151	83%			
Thrissur	689418	663486	96%	618976	90%			
Wayanad	170537	177095	104%	163869	96%			
Grand Total	7249018	69,35,892	96%	62,29,810	86%			

TABLE6.Age-Appropriate Group (≥60 Years) Coverage as on 08/03/2022midnight

Table 6: Age appropriate group (≥ 60 years) coverage								
≥ 60 years Coverage as on 09/03/2022 at 12 AM								
District	Target	1st Dose Coverage	Percentage	2nd Dose Coverage	Percentage fully vaccinated	Precaution dose	%	
Alappuzha	424565	428619	101%	398136	94%	53866	63%	
Ernakulam	673885	675775	100%	617795	92%	58329	50%	
Idukki	193981	194461	100%	172106	89%	11626	34%	
Kannur	438602	444191	101%	410373	94%	45092	54%	
Kasaragod	182460	181611	100%	159708	88%	22973	44%	
Kollam	497558	499187	100%	452115	91%	55195	52%	
Kottayam	418008	419338	100%	381539	91%	38280	54%	
Kozhikode	526896	528745	100%	476919	91%	39483	42%	
Malappuram	477642	487787	102%	431521	90%	26708	44%	
Palakkad	437708	439514	100%	398978	91%	45561	59%	
Pathanamthitta	311297	311934	100%	279322	90%	54040	58%	
Thiruvananthapuram	630465	632492	100%	567703	90%	78963	53%	
Thrissur	581781	587660	101%	554396	95%	54607	61%	
Wayanad	128009	128260	100%	114014	89%	18545	37%	
Grand Total	5922857	59,59,574	101%	54,14,625	91%	6,03,268	52%	

TABLE6.Age-Appropriate Group (18-44Years) Coverage as on 08/03/2022 midnight

18-44 years Coverage as on 09/03/2022 at 12 AM								
District	Target		t Dose					
		1st Dose Coverage	Percentage	2nd Dose Coverage	Percentage fully vaccinated*			
Alappuzha	744178	668063	90%	616762	83%			
Ernakulam	1470864	1505867	102%	1199140	82%			
Idukki	437537	418308	96%	325715	74%			
Kannur	947964	961926	101%	804047	85%			
Kasaragod	556876	499518	90%	397572	71%			
Kollam	1054752	929923	88%	768335	73%			
Kottayam	665544	653156	98%	551645	83%			
Kozhikode	1313678	1215397	93%	932474	71%			
Malappuram	1777378	1822587	103%	1334392	75%			
Palakkad	1088327	1082735	99%	878859	81%			
Pathanamthitta	460819	441985	96%	346385	75%			
Thiruvananthapuram	1309099	1244024	95%	1034258	79%			
Thrissur	1274465	1095207	86%	990809	78%			
Wayanad	361152	353746	98%	296457	82%			
Grand Total	13462633	1,28,92,442	96%	1,04,76,850	78%			
*Among those who have taken first dose								

TABLE 7. Age-Appropriate Group (15-17 Years) Coverage as on 08/03/2022 midnight

15	overage as on	09/03/2022	at 12 AM		
District	Target	1st Dose Coverage	Percentage	2nd Dose Coverage	Percentage fully vaccinated
Alappuzha	80832	75025	93%	52054	64%
Ernakulam	172307	108507	63%	60472	35%
Idukki	51339	34511	67%	21626	42%
Kannur	97722	97742	100%	58305	60%
Kasaragod	60496	47776	79%	23883	39%
Kollam	105234	92832	88%	51561	49%
Kottayam	85400	62800	74%	36198	42%
Kozhikode	143028	103388	72%	41052	29%
Malappuram	241212	173936	72%	51692	21%
Palakkad	132742	111208	84%	58653	44%
Pathanamthitta	48854	38182	78%	24557	50%
Thiruvananthapuram	145238	96247	66%	46166	32%
Thrissur	123540	118956	96%	75786	61%
Wayanad	29245	33823	116%	17193	59%
Grand Total	1,517,189	11,94,933	78%	6,19,198	40%

TABLE8. State Summary (18+) as on 08/03/2022 midnight

State Summary (18+) 09-03-2022					at 12 AM		
District	Target	First Dose	Percenta ge	Second Dose	Percentag e*	Precaution Dose	Percentage
Alappuzha	1704179	1603447	94%	1491374	88%	77387	57%
Ernakulam	2954098	3105210	105%	2640793	89%	102355	47%
Idukki	869082	896166	103%	750044	86%	21179	35%
Kannur	1913861	2003320	105%	1767717	92%	71979	50%
Kasaragod	992363	969373	98%	813339	82%	32914	42%
Kollam	2093511	2067002	99%	1791111	86%	77229	48%
Kottayam	1562022	1557196	100%	1371338	88%	62674	51%
Kozhikode	2499523	2506273	100%	2085783	83%	62466	37%
Malappuram	2988358	3131406	105%	2479881	83%	52737	41%
Palakkad	2140261	2151815	101%	1849335	86%	73195	53%
Pathanamthitta	1036488	1090093	105%	923725	89%	70322	54%
Thiruvananthapuram	2675400	2703958	101%	2344915	88%	119735	49%
Thrissur	2545664	2440166	96%	2254021	89%	93524	58%
Wayanad	659698	690098	105%	603697	92%	28110	38%
Grand Total	2,66,34,508	2,69,15,523	101%	2,31,67,073	87%	9,45,806	48%

^{*}Revised target population(> 18 years) as per MOHFW is 2.67 crores *As per letter from Additional Secretary MOHFW- D O No 2317579/2021/Imm dated 15/09/2021

TABLE 9. Achievement for the day 08/03/2022 midnight

Daily a	chievement	09-03-2022		
District	First Dose	Second Dose	Precaution dose	Total Doses Administered
Alappuzha	66	646	114	826
Ernakulam	282	2024	682	2988
Idukki	155	2007	101	2263
Kannur	574	4510	524	5608
Kasaragod	350	2883	67	3300
Kollam	211	1994	415	2620
Kottayam	115	1055	464	1634
Kozhikode	382	2676	162	3220
Malappuram	702	5241	258	6201
Palakkad	717	8125	328	9170
Pathanamthitta	45	500	241	786
Thiruvananthapuram	175	1225	584	1984
Thrissur	179	2149	556	2884
Wayanad	56	542	102	700
Grand Total	4009	35577	4598	44184

^{**} Vaccine stock details couldn't be downloaded from e-VIN portal as the portal is down.

TABLE9.COVID Vaccination related sites

support@cowin.gov.inv

https://www.cowin.gov.in/home

https://dashboard.kerala.gov.in/

https://dhs.kerala.gov.in/https:

//arogyakeralam.gov.in/https:/

/sha.kerala.gov.in/

TABLE10.COVID Vaccination related Helpline numbers

National/State/District	Line1	Line2	Line3
National Helpline	1075	+91 1123978046	0120 4473222
Disha	1056	04712552056	
StateCallCenter	04712309251	04712309252	04712309255
Thiruvananthapuram	9188610100	1077	
Kollam	04742797609	8589015556	
Pathanamthitta	04682222515	04682228220	
Alappuzha	04772239999		
Kottayam	04812565200	04812304800	04812581900
Idukki	18004255640	04862232220	04862233118
Ernakulam	9072303861		
Thrissur	9400066921	9400066922	9400066923
Palakkad	04912505264	04912505189	8943341439
Malappuram	04832733253	04832737858	04832733252
Kozhikode	7594001442		
Wayanad	04936202343	04936202375	9072510900
Kannur	04972700194		
Kasargod	9061076590	9061079244	9061078026