

www.health.kerala.gov.in

COVID-19 OUTBREAK CONTROL AND PREVENTION STATE CELL HEALTH & FAMILY WELFARE DEPARTMENT

www.dhs.kerala.gov.in

controlroomdhskerala@gmail.com

Kerala HEALTH- COVID-19 DAILY VACCINATION BULLETIN Date: 02/04/2022

OUR HEALTH OUR RESPONSIBILTY VACCINE ADVISORY

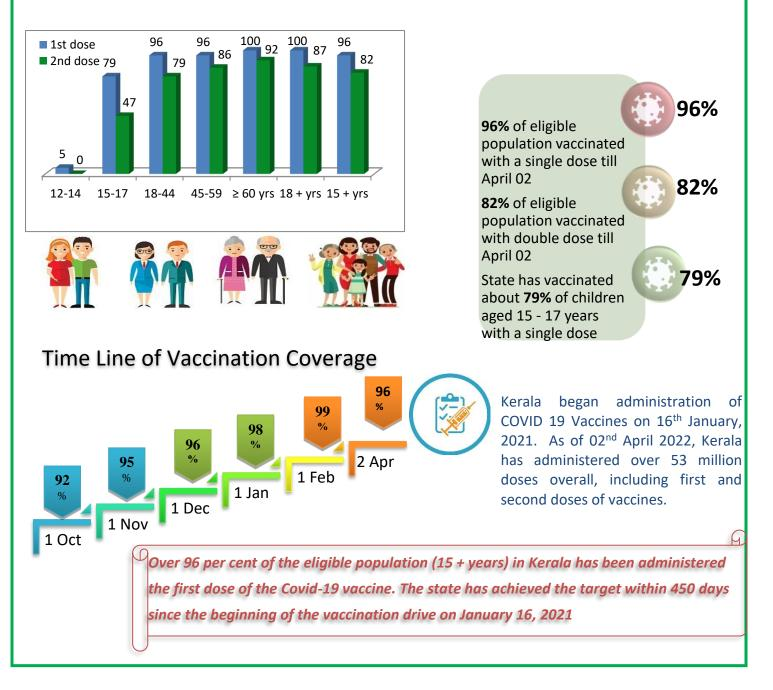
- People who are vaccinated with Covid Vaccine are reported to have reduced Covid related ICU admissions, serious disease and death.
- Early vaccination is useful to safeguard our life from this deadly disease.
- Vaccination sessions are planned as per the availability of vaccine. All are requested to cooperate.
- After receiving the first dose, second dose of Covishield vaccine is to be taken between 12–16weeks and second dose of Covaxin between 4-6 weeks.
- Covid vaccination is currently available to all above 15 years. Children in 15-18 age group will get Covaxin.
- Health Staffs, Frontline workers and people above 60 years with co-morbidities will get precaution dose after 9 months or 39 weeks from the second dose. The Same vaccine administered as first and second dose is to be taken as precaution dose. People above 60 years with co-morbidities should take medical advice before receiving precaution dose.
- Vaccination is available free of cost in all Government covid vaccination centers, and at a nominal rate (as per the Gol order F.No.2079203/2021/Immunization) in selected private Hospitals.
- ENSURE ALL YOUR ELIGIBLE FAMILY MEMBERS ARE PROTECTED BY RECEIVING ANY OF THE AVAILABLE COVID VACCINE.
- * "BOTH COVAXIN AND COVISHIELD ARE EQUALLY EFFECTIVE AND SAFE"
 - "BE FULLY PROTECTED GET THE SECOND DOSE AT YOUR SCHEDULED TIME"

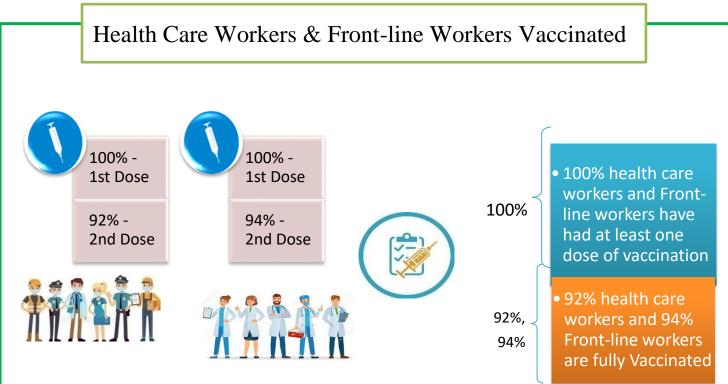
Page1of12

ANALYSIS

COVID-19 mass vaccinations are showing signs of preventing illness and steep decline in cases and hospital admissions in countries which done vaccination. Kerala started its vaccination for health care workers from January 16, 2021.The COVID-19 Vaccines Operational Guidelines issued by the Ministry of Health and Family Welfare, Govt. of India, 28th December 2020 and all subsequent Guidelines issued by Ministry of Health and Family Welfare, Govt of India are followed at the sites and all vaccination lanes

Summary of COVID Vaccine Administered as on 02-04-2022 midnight





Health Care Worker

Front-Line

Worker

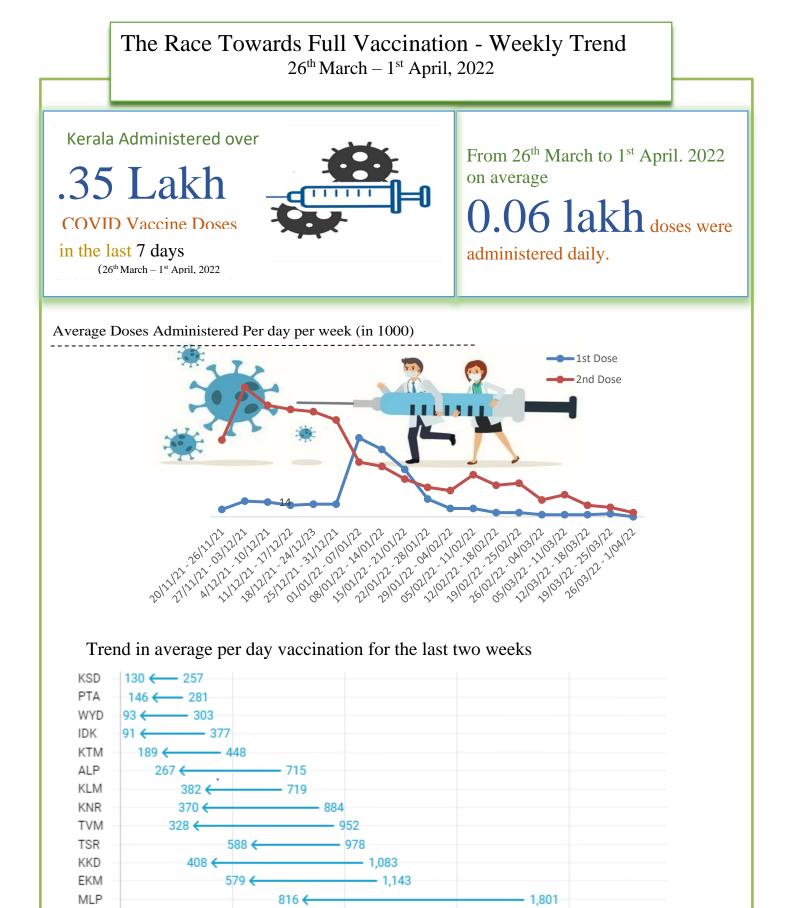
Are You Vaccinated? You Still Need to Practice:

- Even after vaccination, follow COVID appropriate behavior
- Practice Social Distancing and greet without physical contact
- Always wear clean face mask
- Wash your hands thoroughly and frequently or use hand sanitizer
- Follow the current COVID 19 guidelines to prevent further spread
- Stay Safe. Stay Strong. Get Vaccinated



Even After Getting Vaccinated Keep Taking Precautions to Protect Your Self





PKD

0

672 🗲

1.000

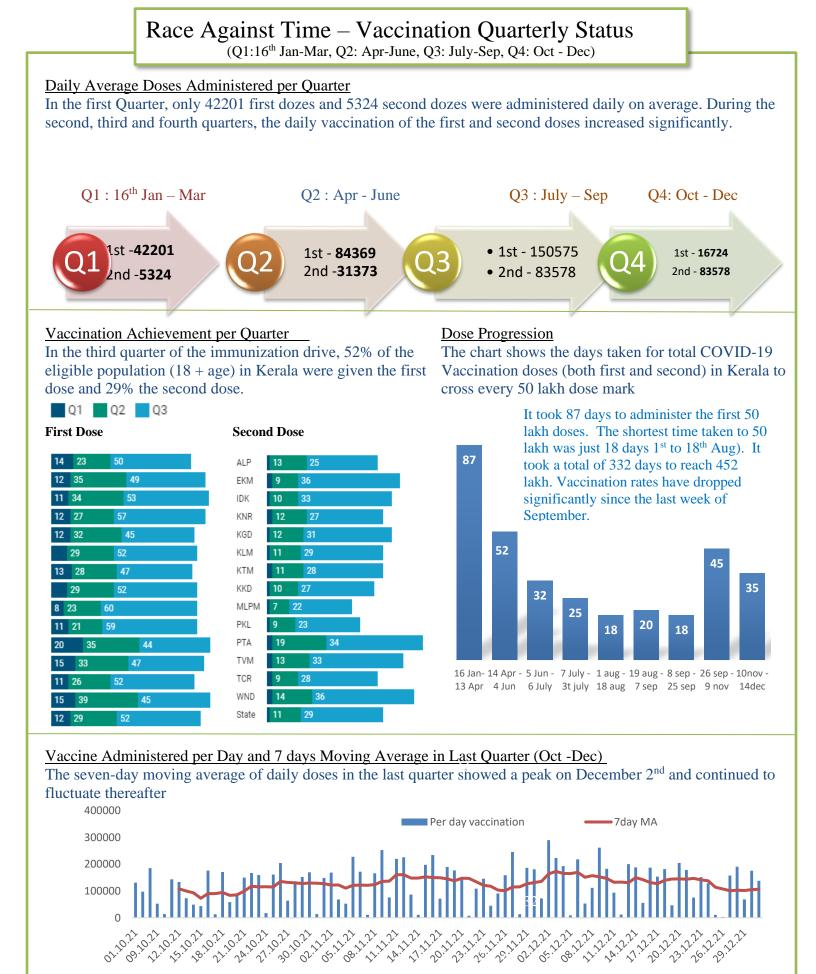
1.500

500

2,280

2.000

Page4of12



Page5of12

Important Message to the Public

- a. Infection or infection rate is only a part and disease manifestation of disease is to be monitored
- b. Fatality among vaccinated people is very less. Disease severity among vaccinated people is less.
- *c.* People with comorbidity should be careful. Once detected covid positive they should get admitted and do not stay at home.
- *d.* Death among non-vaccinated people, especially people with comorbidity is because of late arrival in hospitals
- e. Diabetes and Hypertension together is the most common cause of patient death if they arrive late.
- *f.* Vaccinated people, only if symptomatic are advised to consult Doctor.
- g. Non Vaccinated people, if symptomatic, may do RTPCR test
- h. Antigen testing is only for emergency purpose
- *i.* Non vaccinated people with co-morbidities to do testing by RTPCR and consult doctor
- *j.* Repeat RTPCR is not needed among the people who are detected COVID positive in the previous 2 months
- k. All young person detected positive and at home isolation should do glucose test

Sta	State Summary (15+ years)-Total doses administered till 03/4/2022 at 12 AM								
District	Target	First Dose	Percent age	Second Dose	Percen tage*	Precaution Dose	Perce ntage	Total doses administered	
Alappuzha	1829568	1686707	92%	1557001	85%	100943	45%	3,344,651	
Ernakulam	3217878	3219188	100%	2729572	85%	121832	41%	6,070,592	
Idukki	950762	932878	98%	779177	82%	26266	29%	1,738,321	
Kannur	2100307	2108133	100%	1847060	88%	93166	39%	4,048,359	
Kasaragod	1092141	1019802	93%	847254	78%	36327	35%	1,903,383	
Kollam	2268371	2165113	95%	1863830	82%	91483	40%	4,120,426	
Kottayam	1704500	1622232	95%	1420785	83%	84201	44%	3,127,218	
Kozhikode	2746273	2614615	95%	2157924	79%	80665	32%	4,853,204	
Malappuram	3386535	3314493	98%	2580242	76%	67280	33%	5,962,015	
Palakkad	2349082	2281515	97%	1944102	83%	89763	44%	4,315,380	
Pathanamthitta	1118564	1130650	101%	954780	85%	88661	46%	2,174,091	
Thiruvananthapuram	2914006	2806749	96%	2415305	83%	136270	39%	5,358,324	
Thrissur	2767777	2567674	93%	2352506	85%	126857	49%	5,047,037	
Wayanad	716933	726876	101%	626273	87%	30730	34%	1,383,879	
Grand Total	29,162,697	28,196,625	96%	24,075,811	82%	1,174,444	40%	53,446,880	

TABLE1.Total Vaccination done in the State as on 02/04/2022 midnight

TABLE2.Covid-19 Vaccination Center Functional in the State as on 02/04/2022 midnight

DISTRICTS	12+	15+	18+	Total
Alappuzha	7	84	3	94
Ernakulam	10	16	21	47
Idukki	3	2	9	14
Kannur	10	11	21	42
Kasaragod	46	1	1	48
Kollam	39	2	2	43
Kottayam	3	14	69	86
Kozhikode	3	90	13	106
Malappuram	13	13	33	59
Palakkad	14	8	11	33
Pathanamthitta	45	42	48	135
Thiruvananthapuram	124	0	9	133
Thrissur	3	1	17	21
Wayanad	19	6	5	30
GrandTotal	339	290	262	891

DISTRICT	1st DOSE	2nd Dose	% fully vaccinated	Precaution dose	Precaution dose (%) *
Alappuzha	29022	27211	94%	12380	53%
Ernakulam	85565	75734	89%	29197	44%
Idukki	13554	12994	96%	5344	48%
Kannur	40388	37499	93%	17030	51%
Kasaragod	11610	10805	93%	4478	49%
Kollam	36035	33782	94%	13728	49%
Kottayam	38706	36270	94%	15491	50%
Kozhikode	52734	47914	91%	16524	41%
Malappuram	44832	41963	94%	16026	48%
Palakkad	34674	31990	92%	14536	53%
Pathanamthitta	29336	25059	85%	10715	49%
Thiruvananthapuram	73421	66320	90%	24486	44%
Thrissur	51909	49160	95%	24709	58%
Wayanad	13978	13279	95%	6081	51%
Grand Total	555764	509980	92%	210725	49%

TABLE3.Health Care Workers Coverage as on 02/04/2022 midnight

1st Dose coverage for HCW is 100%

*Proportion of beneficiaries who are eligible (completed 9 months after 2nd dose)

TABLE4.Frontline workers Coverage as on 02/04/2022 midnight

DISTRICT			% fully		Precaution			
	1st dose	2nd Dose	vaccinated	Precaution dose	dose(%) *			
Alappuzha	39127	36726	94%	11823	38%			
Ernakulam	54934	50305	92%	16630	40%			
Idukki	22993	21319	93%	4772	29%			
Kannur	41381	39944	97%	10931	32%			
Kasaragod	24615	22454	91%	5731	30%			
Kollam	42235	38791	92%	9039	30%			
Kottayam	32139	30586	95%	9920	38%			
Kozhikode	55272	52529	95%	7845	18%			
Malappuram	53913	51237	95%	11351	28%			
Palakkad	48096	45503	95%	14272	37%			
Pathanamthitta	25249	22510	89%	6135	32%			
Thiruvananthapuram	72995	67552	93%	17972	36%			
Thrissur	41904	40719	97%	15813	47%			
Wayanad	17021	16085	95%	3748	27%			
Grand Total	571874	536260	94%	145982	33%			
5	st Dose coverage for FLW is 100% Proportion of beneficiaries who are eligible (completed 9 months after 2nd dose)							

Tab	Table 5: Age appropriate group (45-59 years) coverage										
45-5											
District	Target	1st Dose Coverage	Percentage	2nd Dose Coverage	Percentage fully vaccinated						
Alappuzha	535436	438733	82%	414133	77%						
Ernakulam	809349	783312	97%	700251	87%						
Idukki	237564	246904	104%	218504	92%						
Kannur	527295	515612	98%	478126	91%						
Kasaragod	253027	252094	100%	223360	88%						
Kollam	541201	559779	103%	500077	92%						
Kottayam	478470	413990	87%	372949	78%						
Kozhikode	658949	654416	99%	578902	88%						
Malappuram	733338	722557	99%	624900	85%						
Palakkad	614226	546982	89%	497029	81%						
Pathanamthitta	264372	281680	107%	251012	95%						
Thiruvananthapuram	735836	681267	93%	610861	83%						
Thrissur	689418	663701	96%	622371	90%						
Wayanad	170537	177111	104%	164063	96%						
Grand Total	7249018	6,938,138	96%	6,256,538	86%						

TABLE5.Age-Appropriate Group (45-59 Years) Coverage as on 02/04/2022 midnight

TABLE6.Age-Appropriate Group (≥60 Years) Coverage as on 02/04/2022 midnight

	Table 6: Age appropriate group (≥ 60 years) coverage									
≥ 60 years Coverage as on 03/04/2022 at 12 AM										
District	Target	1st Dose Coverage	Percentage	2nd Dose Coverage	Percentage fully vaccinated	Precaution dose	%			
Alappuzha	424565	428764	101%	399111	94%	76740	45%			
Ernakulam	673885	675980	100%	618970	92%	76005	40%			
Idukki	193981	194513	100%	172557	89%	16150	26%			
Kannur	438602	444323	101%	411447	94%	65205	38%			
Kasaragod	182460	181644	100%	159970	88%	26118	34%			
Kollam	497558	499309	100%	453318	91%	68716	41%			
Kottayam	418008	419472	100%	382780	92%	58790	43%			
Kozhikode	526896	528915	100%	478510	91%	56296	33%			
Malappuram	477642	487934	102%	433036	91%	39903	31%			
Palakkad	437708	439640	100%	400405	91%	60955	44%			
Pathanamthitta	311297	312045	100%	279904	90%	71811	47%			
Thiruvananthapuram	630465	632676	100%	569059	90%	93812	39%			
Thrissur	581781	587854	101%	556115	96%	86335	47%			
Wayanad	128009	128280	100%	114183	89%	20901	32%			
Grand Total	5922857	5,961,349	101%	5,429,365	92%	817,737	40%			

		,	on 03/04/2022 at	<u> </u>	
District	Target	First	t Dose		
District	larget	1st Dose Coverage	Percentage	2nd Dose Coverage	Percentage fully vaccinated*
Alappuzha	744178	668673	90%	622929	84%
Ernakulam	1470864	1507623	102%	1212362	82%
Idukki	437537	418770	96%	329348	75%
Kannur	947964	963334	102%	814925	86%
Kasaragod	556876	500264	90%	402191	72%
Kollam	1054752	930916	88%	777751	74%
Kottayam	665544	653939	98%	558048	84%
Kozhikode	1313678	1217756	93%	949378	72%
Malappuram	1777378	1825899	103%	1359341	76%
Palakkad	1088327	1084342	100%	896211	82%
Pathanamthitta	460819	442406	96%	349419	76%
Thiruvananthapuram	1309099	1245525	95%	1044841	80%
Thrissur	1274465	1096241	86%	1003219	79%
Wayanad	361152	354067	98%	298821	83%
Grand Total	13462633	12,909,755	96%	10,618,784	79%
*Among those who hav	e taken firs			· · · · · · · · · · · ·	

TABLE6.Age-Appropriate Group (18-44 Years) Coverage as on 02/04/2022 midnight

TABLE 7. Age-Appropriate Group (15-17 Years) Coverage as on 02/04/2022 midnight

15	5-17 years C	overage as on	03/04/2022	at 12 AM	
District	Target	1st Dose Coverage	Percentage	2nd Dose Coverage	Percentage fully vaccinated
Alappuzha	80832	75769	94%	56891	70%
Ernakulam	172307	110190	64%	71950	42%
Idukki	51339	35090	68%	24455	48%
Kannur	97722	98591	101%	65119	67%
Kasaragod	60496	48313	80%	28474	47%
Kollam	105234	93887	89%	60111	57%
Kottayam	85400	63454	74%	40152	47%
Kozhikode	143028	105089	73%	50691	35%
Malappuram	241212	176337	73%	69765	29%
Palakkad	132742	112776	85%	72964	55%
Pathanamthitta	48854	38487	79%	26876	55%
Thiruvananthapuram	145238	98076	68%	56672	39%
Thrissur	123540	119644	97%	80922	66%
Wayanad	29245	34180	117%	19842	68%
Grand Total	1,517,189	1,209,883	79%	724,884	47%

1	2-14 years Co		03/4/2022	at 12 AM
District	1st Dose Coverage	Percentage	2nd Dose Coverage	Percentage fully vaccinated
Alappuzha	6619	15%	0	0%
Ernakulam	1584	2%	0	0%
Idukki	1054	4%	0	0%
Kannur	4504	5%	0	0%
Kasaragod	1262	3%	0	0%
Kollam	2952	4%	0	0%
Kottayam	532	1%	0	0%
Kozhikode	433	0%	0	0%
Malappuram	3021	2%	0	0%
Palakkad	15005	20%	0	0%
Pathanamthitta	1447	4%	0	0%
Thiruvananthapuram	2789	3%	0	0%
Thrissur	6421	6%	0	0%
Wayanad	2239	8%	0	0%
Grand Total	49,862	5%	0	0%

Table 8: Age appropriate group (12-14 years) Coverage as on 02/04/2022 midnight

TABLE9.State Summary (18+) as on 02/04/2022 midnight

State Su	mmary (18 +)	03-04-2022			at 12 AM		
District	Target	First Dose	Percenta ge	Second Dose	Percentag e*	Precaution Dose	Percentage
Alappuzha	1704179	1604319	94%	1500110	88%	100943	45%
Ernakulam	2954098	3107414	105%	2657622	90%	121832	41%
Idukki	869082	896734	103%	754722	87%	26266	29%
Kannur	1913861	2005038	105%	1781941	93%	93166	39%
Kasaragod	992363	970227	98%	818780	83%	36327	35%
Kollam	2093511	2068274	99%	1803719	86%	91483	40%
Kottayam	1562022	1558246	100%	1380633	88%	84201	44%
Kozhikode	2499523	2509093	100%	2107233	84%	80665	32%
Malappuram	2988358	3135135	105%	2510477	84%	67280	33%
Palakkad	2140261	2153734	101%	1871138	87%	89763	44%
Pathanamthitta	1036488	1090716	105%	927904	90%	88661	46%
Thiruvananthapuram	2675400	2705884	101%	2358633	88%	136270	39%
Thrissur	2545664	2441609	96%	2271584	89%	126857	49%
Wayanad	659698	690457	105%	606431	92%	30730	34%
Grand Total	2,66,34,508	26,936,880	101%	23,350,927	87%	1,174,444	40%

*Revised target population(> 18 years) as per MOHFW is 2.67 crores *As per letter from Additional Secretary MOHFW- D O No 2317579/2021/Imm dated 15/09/2021

Daily a	chievement	03-04-2022		
District	First Dose	Second Dose	Precaution dose	Total Doses Administered
Alappuzha	244	563	686	1493
Ernakulam	756	712	924	2392
Idukki	206	123	169	498
Kannur	606	835	2270	3711
Kasaragod	391	222	158	771
Kollam	2126	205	320	2651
Kottayam	74	559	1004	1637
Kozhikode	259	1322	709	2290
Malappuram	459	967	484	1910
Palakkad	1253	540	353	2146
Pathanamthitta	719	107	646	1472
Thiruvananthapuram	1593	63	194	1850
Thrissur	306	64	250	620
Wayanad	441	219	174	834
Grand Total	9433	6501	8341	24275

** Vaccine stock details couldn't be downloaded from e-VIN portal as the portal is down.

TABLE11.COVID Vaccination related sites

support@cowin.gov.inv https://www.cowin.gov.in/home https://dashboard.kerala.gov.in/ https://dhs.kerala.gov.in/https:/ //arogyakeralam.gov.in/https:/ /sha.kerala.gov.in/

TABLE10.COVID Vaccination related Helpline numbers

National/State/District	Line1	Line2	Line3
National Helpline	1075	+91 1123978046	0120 4473222
Disha	1056	04712552056	
StateCallCenter	04712309251	04712309252	04712309255
Thiruvananthapuram	9188610100	1077	
Kollam	04742797609	8589015556	
Pathanamthitta	04682222515	04682228220	
Alappuzha	04772239999		
Kottayam	04812565200	04812304800	04812581900
Idukki	18004255640	04862232220	04862233118
Ernakulam	9072303861		
Thrissur	9400066921	9400066922	9400066923
Palakkad	04912505264	04912505189	8943341439
Malappuram	04832733253	04832737858	04832733252
Kozhikode	7594001442		
Wayanad	04936202343	04936202375	9072510900
Kannur	04972700194		
Kasargod	9061076590	9061079244	9061078026