

www.health.kerala.gov.in COVID-19 OUTBREAK CONTROL AND PREVENTION STATE CELL HEALTH & FAMILY WELFARE DEPARTMENT

www.dhs.kerala.gov.in

controlroomdhskerala@gmail.com

KeralaHEALTH-COVID-19 DAILY VACCINATION BULLETIN Date: 07/04/2022

OUR HEALTH OUR RESPONSIBILTY VACCINE ADVISORY

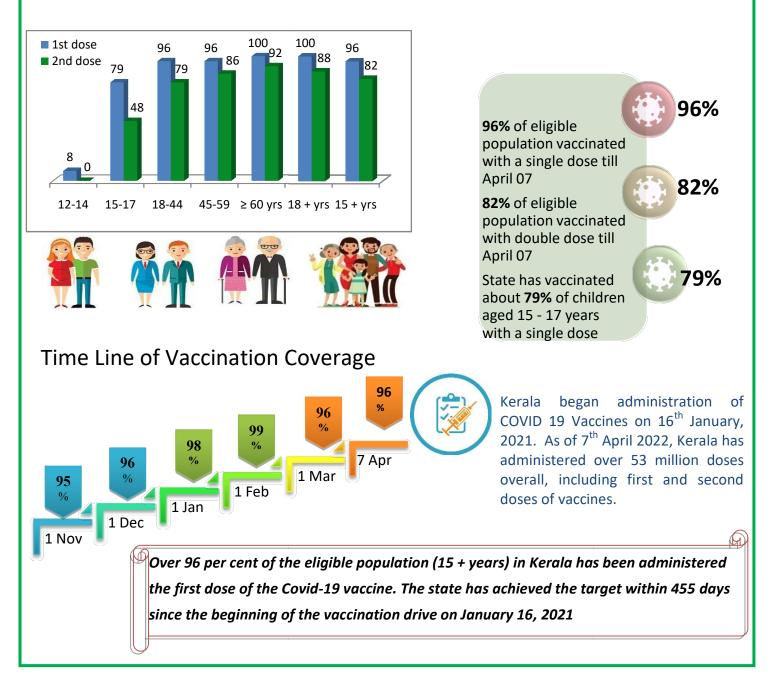
- People who are vaccinated with Covid Vaccine are reported to have reduced Covid related ICU admissions, serious disease and death.
- Early vaccination is useful to safeguard our life from this deadly disease.
- Vaccination sessions are planned as per the availability of vaccine. All are requested to cooperate.
- After receiving the first dose, second dose of Covishield vaccine is to be taken between 12–16weeks and second dose of Covaxin between 4-6 weeks.
- Covid vaccination is currently available to all above 15 years. Children in 15-18 age group will get Covaxin.
- Health Staffs, Frontline workers and people above 60 years with co-morbidities will get precaution dose after 9 months or 39 weeks from the second dose. The Same vaccine administered as first and second dose is to be taken as precaution dose. People above 60 years with co-morbidities should take medical advice before receiving precaution dose.
- Vaccination is available free of cost in all Government covid vaccination centers, and at a nominal rate (as per the Gol order F.No.2079203/2021/Immunization) in selected private Hospitals.
- ENSURE ALL YOUR ELIGIBLE FAMILY MEMBERS ARE PROTECTED BY RECEIVING ANY OF THE AVAILABLE COVID VACCINE.
- * "BOTH COVAXIN AND COVISHIELD ARE EQUALLY EFFECTIVE AND SAFE"
 - "BE FULLY PROTECTED GET THE SECOND DOSE AT YOUR SCHEDULED TIME"

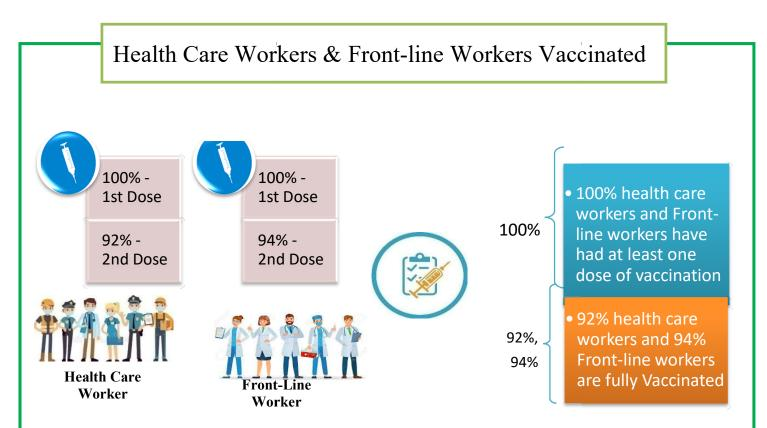
Page1of12

ANALYSIS

COVID-19 mass vaccinations are showing signs of preventing illness and steep decline in cases and hospital admissions in countries which done vaccination. Kerala started its vaccination for health care workers from January 16, 2021.The COVID-19 Vaccines Operational Guidelines issued by the Ministry of Health and Family Welfare, Govt. of India, 28th December 2020 and all subsequent Guidelines issued by Ministry of Health and Family Welfare, Govt of India are followed at the sites and all vaccination lanes

Summary of COVID Vaccine Administered as on 07-04-2022 midnight





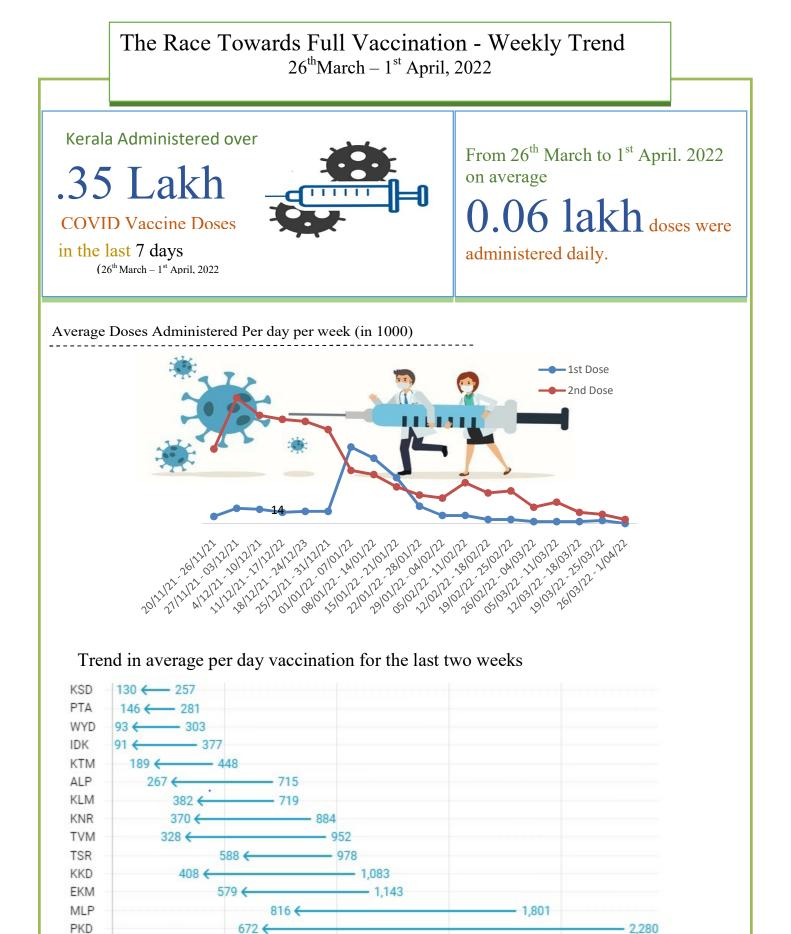
Are You Vaccinated? You Still Need to Practice: SMS

- Even after vaccination, follow COVID appropriate behavior
- Practice Social Distancing and greet without physical contact
- Always wear clean face mask
- Wash your hands thoroughly and frequently or use hand sanitizer
- Follow the current COVID 19 guidelines to prevent further spread
- Stay Safe. Stay Strong. Get Vaccinated



Even After Getting Vaccinated Keep Taking Precautions to Protect Your Self





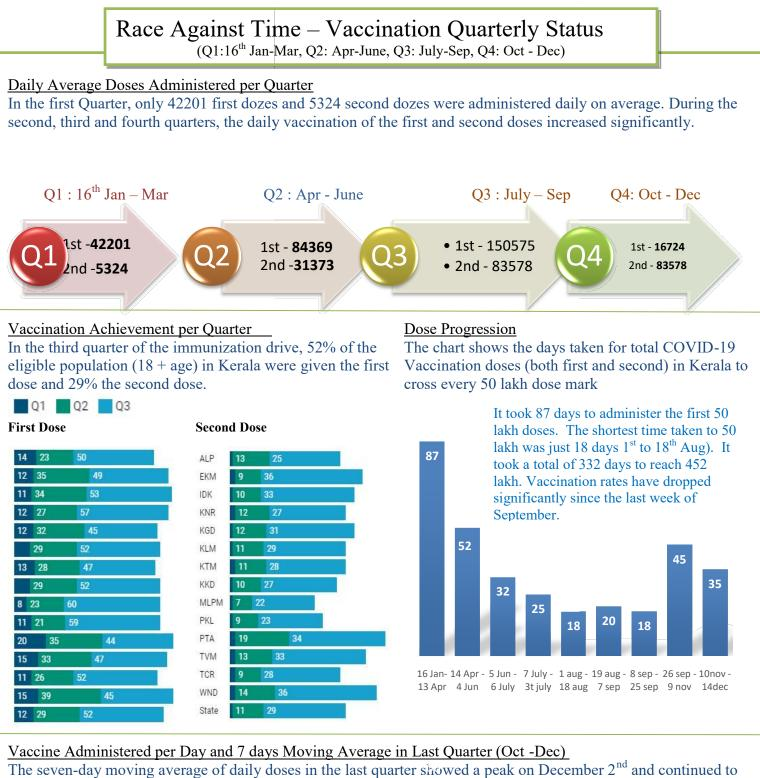
1,000

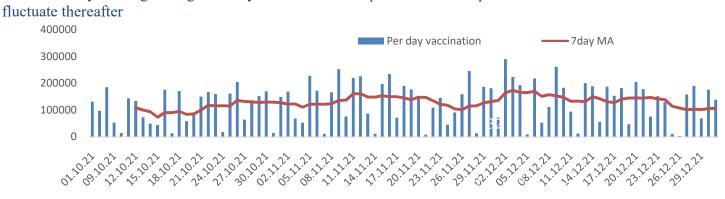
1,500

0

500

2.000





Page5of12

Important Message to the Public

- a. Infection or infection rate is only a part and disease manifestation of disease is to be monitored
- b. Fatality among vaccinated people is very less. Disease severity among vaccinated people is less.
- c. People with comorbidity should be careful. Once detected covid positive they should get admitted and do not stay at home.
- *d.* Death among non-vaccinated people, especially people with comorbidity is because of late arrival in hospitals
- e. Diabetes and Hypertension together is the most common cause of patient death if they arrive late.
- *f.* Vaccinated people, only if symptomatic are advised to consult Doctor.
- g. Non Vaccinated people, if symptomatic, may do RTPCR test
- h. Antigen testing is only for emergency purpose
- *i.* Non vaccinated people with co-morbidities to do testing by RTPCR and consult doctor
- *j.* Repeat RTPCR is not needed among the people who are detected COVID positive in the previous 2 months
- k. All young person detected positive and at home isolation should do glucose test

State Summary (15+ years)-Total doses administered till 08/4/2022 at 12 AM									
District	Target	First Dose	Percent age	Second Dose	Percen tage*	Precaution Dose	Perce ntage	Total doses administered	
Alappuzha	1829568	1689472	92%	1558654	85%	110374	47%	3,358,500	
Ernakulam	3217878	3220849	100%	2730955	85%	124710	40%	6,076,514	
Idukki	950762	935681	98%	779799	82%	27519	30%	1,742,999	
Kannur	2100307	2111588	101%	1848855	88%	97536	41%	4,057,979	
Kasaragod	1092141	1019955	93%	848277	78%	37556	35%	1,905,788	
Kollam	2268371	2166554	95%	1866061	82%	96496	41%	4,129,111	
Kottayam	1704500	1625073	95%	1421916	83%	87753	44%	3,134,742	
Kozhikode	2746273	2615667	95%	2160247	79%	84593	33%	4,860,507	
Malappuram	3386535	3316819	98%	2583366	76%	70487	33%	5,970,672	
Palakkad	2349082	2288203	97%	1946791	83%	94337	44%	4,329,331	
Pathanamthitta	1118564	1132292	101%	955510	85%	92913	47%	2,180,715	
Thiruvananthapuram	2914006	2807505	96%	2419262	83%	147441	42%	5,374,208	
Thrissur	2767777	2569657	93%	2355582	85%	134443	51%	5,059,682	
Wayanad	716933	727912	102%	626543	87%	31105	34%	1,385,560	
Grand Total	29,162,697	28,227,227	96%	24,101,818	82%	1,237,263	41%	53,566,308	

TABLE1.Total Vaccination done in the State as on 07/04/2022 *midnight*

TABLE2.Covid-19 Vaccination Center Functional in the State as on 07/04/2022 midnight

DISTRICTS	12+	15+	18+	Total
Alappuzha	7	0	87	94
Ernakulam	8	4	26	38
Idukki	15	4	15	34
Kannur	12	8	21	41
Kasaragod	1	2	3	6
Kollam	12	10	14	36
Kottayam	23	6	52	81
Kozhikode	1	2	84	87
Malappuram	17	15	44	76
Palakkad	13	10	20	43
Pathanamthitta	35	35	38	108
Thiruvananthapuram	0	96	14	110
Thrissur	3	3	18	24
Wayanad	3	4	12	19
GrandTotal	150	199	448	797

DISTRICT	1st DOSE	2nd Dose	% fully vaccinated	Precaution dose	Precaution dose (%) *
Alappuzha	29022	27212	94%	12476	53%
Ernakulam	85565	75738	89%	29291	44%
Idukki	13554	12995	96%	5366	48%
Kannur	40388	37505	93%	17149	51%
Kasaragod	11610	10806	93%	4494	49%
Kollam	36036	33786	94%	13871	49%
Kottayam	38706	36275	94%	15614	50%
Kozhikode	52734	47917	91%	16615	41%
Malappuram	44832	41966	94%	16156	48%
Palakkad	34674	31994	92%	14597	53%
Pathanamthitta	29336	25059	85%	10788	49%
Thiruvananthapuram	73421	66327	90%	24674	45%
Thrissur	51909	49162	95%	24840	58%
Wayanad	13978	13279	95%	6099	51%
Grand Total	555765	510021	92%	212030	49%

TABLE3.Health Care Workers Coverage as on 07/04/2022 midnight

1st Dose coverage for HCW is 100%

*Proportion of beneficiaries who are eligible (completed 9 months after 2nd dose)

TABLE4.Frontline workers Coverage as on 07/04/2022 midnight

DISTRICT			% fully		Precaution
	1st dose	2nd Dose	vaccinated	Precaution dose	dose(%) *
Alappuzha	39127	36729	94%	11943	38%
Ernakulam	54934	50309	92%	16683	40%
Idukki	22993	21320	93%	4806	29%
Kannur	41381	39945	97%	11021	32%
Kasaragod	24615	22456	91%	5758	31%
Kollam	42235	38792	92%	9088	30%
Kottayam	32139	30587	95%	9985	38%
Kozhikode	55272	52530	95%	7922	18%
Malappuram	53913	51237	95%	11441	27%
Palakkad	48096	45505	95%	14343	37%
Pathanamthitta	25249	22511	89%	6176	33%
Thiruvananthapuram	72995	67561	93%	18176	36%
Thrissur	41904	40721	97%	15907	47%
Wayanad	17021	16085	95%	3756	27%
Grand Total	571874	536288	94%	147005	33%
1st Dose coverage for FLW i	s 100%				
*Proportion of beneficiaries	who are eligible	e (completed 9	months after 2nd	l dose)	

Table 5: Age appropriate group (45-59 years) coverage									
45-									
District	Target	1st Dose Coverage	Percentage	2nd Dose Coverage	Percentage fully vaccinated				
Alappuzha	535436	438750	82%	414446	77%				
Ernakulam	809349	783328	97%	700395	87%				
Idukki	237564	246907	104%	218576	92%				
Kannur	527295	515627	98%	478304	91%				
Kasaragod	253027	252108	100%	223415	88%				
Kollam	541201	559802	103%	500363	92%				
Kottayam	478470	414006	87%	373143	78%				
Kozhikode	658949	654458	99%	579158	88%				
Malappuram	733338	722588	99%	625195	85%				
Palakkad	614226	547000	89%	497290	81%				
Pathanamthitta	264372	281688	107%	251079	95%				
Thiruvananthapuram	735836	681303	93%	611223	83%				
Thrissur	689418	663720	96%	622680	90%				
Wayanad	170537	177113	104%	164080	96%				
Grand Total	7249018	6,938,398	96%	6,259,347	86%				

TABLE5.Age-Appropriate Group (45-59 Years) Coverage as on 07/04/2022 midnight

TABLE6.Age-Appropriate Group (≥60 Years) Coverage as on 07/04/2022midnight

Table 6: Age appropriate group (≥ 60 years) coverage									
≥ 60 years Coverage as on 08/04/2022 at 12 AM									
District	Target	1st Dose Coverage	Percentage	2nd Dose Coverage	Percentage fully vaccinated	Precaution dose	%		
Alappuzha	424565	428791	101%	399339	94%	85955	48%		
Ernakulam	673885	676009	100%	619061	92%	78736	38%		
Idukki	193981	194519	100%	172609	89%	17347	27%		
Kannur	438602	444340	101%	411559	94%	69366	40%		
Kasaragod	182460	181650	100%	160009	88%	27304	35%		
Kollam	497558	499323	100%	453509	91%	73537	42%		
Kottayam	418008	419488	100%	382892	92%	62154	44%		
Kozhikode	526896	528927	100%	478668	91%	60056	35%		
Malappuram	477642	487947	102%	433143	91%	42890	31%		
Palakkad	437708	439651	100%	400538	92%	65397	44%		
Pathanamthitta	311297	312060	100%	279977	90%	75949	49%		
Thiruvananthapuram	630465	632737	100%	569407	90%	104591	42%		
Thrissur	581781	587872	101%	556290	96%	93696	51%		
Wayanad	128009	128280	100%	114198	89%	21250	32%		
Grand Total	5922857	5,961,594	101%	5,431,199	92%	878,228	41%		

18-44 years Coverage as on 08/04/2022 at 12 AM									
District	Target	First	t Dose						
		1st Dose Coverage	Percentage	2nd Dose Coverage	Percentage fully vaccinated*				
Alappuzha	744178	668781	90%	623963	84%				
Ernakulam	1470864	1507735	103%	1213056	82%				
Idukki	437537	418811	96%	329701	75%				
Kannur	947964	963453	102%	815991	86%				
Kasaragod	556876	500354	90%	402844	72%				
Kollam	1054752	931035	88%	778959	74%				
Kottayam	665544	654026	98%	558735	84%				
Kozhikode	1313678	1218035	93%	950830	72%				
Malappuram	1777378	1826173	103%	1361467	77%				
Palakkad	1088327	1084485	100%	897697	82%				
Pathanamthitta	460819	442442	96%	349832	76%				
Thiruvananthapuram	1309099	1245784	95%	1046779	80%				
Thrissur	1274465	1096336	86%	1004898	79%				
Wayanad	361152	354084	98%	298969	83%				
Grand Total	13462633	12,911,534	96%	10,633,721	79%				
*Among those who hav	e taken firs								

TABLE6.Age-Appropriate Group (18-44Years) Coverage as on 07/04/2022 midnight

15	15-17 years Coverage as on			at 12 AM	
District	Target	1st Dose Coverage	Percentage	2nd Dose Coverage	Percentage fully vaccinated
Alappuzha	80832	75800	94%	56965	70%
Ernakulam	172307	110255	64%	72396	42%
Idukki	51339	35148	68%	24598	48%
Kannur	97722	98654	101%	65551	67%
Kasaragod	60496	48354	80%	28747	48%
Kollam	105234	93982	89%	60652	58%
Kottayam	85400	63482	74%	40284	47%
Kozhikode	143028	105302	74%	51144	36%
Malappuram	241212	176443	73%	70358	29%
Palakkad	132742	112987	85%	73767	56%
Pathanamthitta	48854	38539	79%	27052	55%
Thiruvananthapuram	145238	98476	68%	57965	40%
Thrissur	123540	119831	97%	81831	66%
Wayanad	29245	34206	117%	19932	68%
Grand Total	1,517,189	1,211,459	79%	731,242	48%

1	08/4/2022	at 12 AM		
District	1st Dose Coverage	Percentage	2nd Dose Coverage	Percentage fully vaccinated
Alappuzha	9201	21%	0	0%
Ernakulam	3023	3%	0	0%
Idukki	3749	13%	0	0%
Kannur	7745	9%	0	0%
Kasaragod	1264	3%	0	0%
Kollam	4141	6%	0	0%
Kottayam	3226	6%	0	0%
Kozhikode	939	1%	0	0%
Malappuram	4923	3%	0	0%
Palakkad	21310	28%	0	0%
Pathanamthitta	2978	9%	0	0%
Thiruvananthapuram	2789	3%	0	0%
Thrissur	8085	8%	0	0%
Wayanad	3230	12%	0	0%
Grand Total	76,603	8%	0	0%

Table 8: Age appropriate group (12-14 years) Coverage as on 07/04/2022midnight

TABLE9.State Summary (18+) as on 07/04/2022 midnight

State Su	mmary (18+)	08-04-2022	at 12 AM				
District	Target	First Dose	Percenta ge	Second Dose	Percentag e*	Precaution Dose	Percentage
Alappuzha	1704179	1604471	94%	1501689	88%	110374	47%
Ernakulam	2954098	3107571	105%	2658559	90%	124710	40%
Idukki	869082	896784	103%	755201	87%	27519	30%
Kannur	1913861	2005189	105%	1783304	93%	97536	41%
Kasaragod	992363	970337	98%	819530	83%	37556	35%
Kollam	2093511	2068431	99%	1805409	86%	96496	41%
Kottayam	1562022	1558365	100%	1381632	88%	87753	44%
Kozhikode	2499523	2509426	100%	2109103	84%	84593	33%
Malappuram	2988358	3135453	105%	2513008	84%	70487	33%
Palakkad	2140261	2153906	101%	1873024	88%	94337	44%
Pathanamthitta	1036488	1090775	105%	928458	90%	92913	47%
Thiruvananthapuram	2675400	2706240	101%	2361297	88%	147441	42%
Thrissur	2545664	2441741	96%	2273751	89%	134443	51%
Wayanad	659698	690476	105%	606611	92%	31105	34%
Grand Total	2,66,34,508	26,939,165	101%	23,370,576	88%	1,237,263	41%

*Revised target population(> 18 years) as per MOHFW is 2.67 crores *As per letter from Additional Secretary MOHFW- D O No 2317579/2021/Imm dated 15/09/2021

Daily a	chievement	08-04-2022		
District	First Dose	Second Dose	Precaution dose	Total Doses Administered
Alappuzha	149	708	3443	4300
Ernakulam	581	489	807	1877
Idukki	628	188	341	1157
Kannur	1505	662	1899	4066
Kasaragod	5	25	15	45
Kollam	601	327	691	1619
Kottayam	1221	440	1167	2828
Kozhikode	316	605	851	1772
Malappuram	511	725	817	2053
Palakkad	846	797	1158	2801
Pathanamthitta	1060	376	1688	3124
Thiruvananthapuram	459	1564	545	2568
Thrissur	274	42	108	424
Wayanad	460	96	171	727
Grand Total	8616	7044	13701	29361

TABLE 10. Achievement for the day 07/04/2022 midnight

** Vaccine stock details couldn't be downloaded from e-VIN portal as the portal is down.

TABLE11.COVID Vaccination related sites

support@cowin.gov.inv https://www.cowin.gov.in/home https://dashboard.kerala.gov.in/ https://dhs.kerala.gov.in/https: //arogyakeralam.gov.in/https:/ /sha.kerala.gov.in/

TABLE10.COVID Vaccination related Helpline numbers

National/State/District	Line1	Line2	Line3
National Helpline	1075	+91 1123978046	0120 4473222
Disha	1056	04712552056	
StateCallCenter	04712309251	04712309252	04712309255
Thiruvananthapuram	9188610100	1077	
Kollam	04742797609	8589015556	
Pathanamthitta	04682222515	04682228220	
Alappuzha	04772239999		
Kottayam	04812565200	04812304800	04812581900
Idukki	18004255640	04862232220	04862233118
Ernakulam	9072303861		
Thrissur	9400066921	9400066922	9400066923
Palakkad	04912505264	04912505189	8943341439
Malappuram	04832733253	04832737858	04832733252
Kozhikode	7594001442		
Wayanad	04936202343	04936202375	9072510900
Kannur	04972700194		
Kasargod	9061076590	9061079244	9061078026